DESCRIPTION

The Ridgeview™ LED area roadway luminaire is the compact, efficient, economical approach to LED area lighting. A pure blend of traditional form and LED efficiency; the Ridgeview luminaire provides functional, low profile design with excellent operating performance. Patent pending modular LightBAR technology delivers uniform and energy conscious illumination to parking lots and perimeter security lighting applications.

Catalog #	Туре
Project	
Comments	Date
Prepared by	

SPECIFICATION FEATURES

Construction

Rugged one-piece, die-cast aluminum housing secures the thermally conductive LED panel and electrical chamber. Low profile, 3G vibration rated compact design minimizes wind load requirements. Extruded aluminum frame secured with stainless steel hardware confines the LightBAR panel to the thermally conductive housing. The unique glide bracket LightBAR panel allows for easy access to the electrical chamber.

Optics

Choice of twelve patented, highefficiency AccuLED Optic™ technology manufactured from injection-molded acrylic. Optics are precisely designed to shape the distribution the distribution, maximizing efficiency and application spacing. AccuLED Optic technology, creates consistent distributions with the scalability to meet customized application requirements. Offered Standard in 4000K (+/- 275K) CCT and minimum 70 CRI. Optional 3000K CCT, 5000K CCT and 5700K CCT. For the ultimate level of spill light control, an optional house-side shield

accessory can be field or factory installed. The house-side shield is designed to seamlessly integrate with the SL2, SL3 or SL4 optics.

Electrical

LED drivers mount to die-cast aluminum back housing for optimal heat sinking, operation efficacy, and prolonged life. Standard drivers feature electronic universal voltage (120-277V 50/60Hz), 347V 60Hz or 480V 60Hz operation, greater than 0.9 power factor, less than 20% harmonic distortion, and is suitable for operation in -40°C to 40°C ambient environments. All fixtures are shipped standard with 10kV/10kA common and differential - mode surge protection. LightBARs feature and IP66 enclosure rating and maintain greater than 95% lumen maintenance at 60,000 hours per IESNA TM-21. Occupancy sensor and dimming options available.

Mounting

Cast aluminum 6" arm includes bolt guides allowing for easy position of the fixture during installation to pole. Standard single carton packaging of housing, square pole arm and round pole adapter provide contractor friendly installation. Wall mount models feature a cast aluminum arm that is directly mounted to a 4" supplied wall plate secured with set screws.

Einich

Components finished in a fivestage super TGIC polyester powder coat paint, 2.5 mil nominal thickness for superior protection against fade and wear. Standard color is bronze. Optional colors include black, grey, white, dark platinum and graphite metallic. RAL and custom color matches available. Options to meet Buy American and other domestic preference requirements.

Warranty

Five-year warranty.



Streetworks

RDG RIDGEVIEW

1 - 4 LightBARs Solid State LED

AREA LUMINAIRE

BAA BUT AMERICAN ACT



CERTIFICATIONS

UL/cUL Listed LM79 / LM80 Compliant 3G Vibration Rated IP65 Fixture Rating IP66 LightBARs ISO 9001

ENERGY DATA

Electronic LED Driver

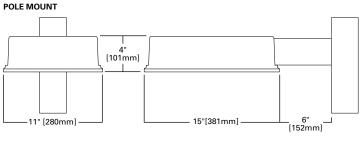
>0.9 Power Factor
<20% Total Harmonic Distortion
120-277V/50 & 60Hz, 347V/60Hz,
480V/60Hz
-40°C Minimum Temperature
40°C Ambient Temperature Rating
50°C (Optional) Ambient Temperature

EPA

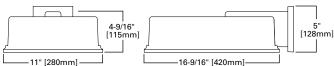
Effective Projected Area: (Sq. Ft.) Without Arm: 0.48 With Arm: 0.67

SHIPPING DATA Approximate Net Weight: 12.5 lbs (5.8 kgs.)

DIMENSIONS



WALL MOUNT





page 2 RDG RIDGEVIEW

POWER AND LUMENS BY BAR COUNT (21 LED LIGHTBARS)

Number of	LightBARs	E01	E02	E03	E04
Drive Curre	ent	350mA Drive Current			
Power (Wa	tts)	25W 52W 75W 97W			97W
Current @	120V (A)	0.22	0.44	0.63	0.82
Current @	277V (A)	0.10	0.20	0.28	0.36
Power (Wa	tts)	31W 58W 82W 99			
Current @	347V (A)	0.11	0.19	0.28	0.29
Current @	480V (A)	0.09	0.15 0.20		0.21
T2	Lumens	2,999	5,997	8,996	11,994
12	BUG Rating	B1-U0-G1	B2-U0-G2	B3-U0-G3	B3-U0-G3
Т3	Lumens	2,986	5,972	8,957	11,943
13	BUG Rating	B1-U0-G1	B2-U0-G2	B3-U0-G3	B3-U0-G3
T4	Lumens	2,939	5,877	8,816	11,754
14	BUG Rating	B1-U0-G1	B1-U0-G2	B1-U0-G2	B2-U0-G3
5ΜΩ	Lumens	3,108	6,215	9,323	12,431
SIVICE	BUG Rating	B2-U0-G1	B3-U0-G1	B3-U0-G2	B4-U0-G2
5WQ	Lumens	3,066	6,131	9,197	12,262
SWC	BUG Rating	B2-U0-G1	B3-U0-G1	B3-U0-G2	B4-U0-G2
5ΧΩ	Lumens	3,092	6,184	9,276	12,368
320	BUG Rating	B2-U0-G1	B3-U0-G2	B3-U0-G3	B4-U0-G3
SL2	Lumens	2,928	5,856	8,784	11,712
SLZ	BUG Rating	B1-U0-G1	B1-U0-G2	B2-U0-G2	B2-U0-G2
SL3	Lumens	2,969	5,937	8,906	11,875
3L3	BUG Rating	B1-U0-G1	B1-U0-G2	B2-U0-G2	B2-U0-G2
SL4	Lumens	2,882	5,764	8,646	11,528
SL4	BUG Rating	B1-U0-G1	B1-U0-G2	B2-U0-G2	B2-U0-G2
RW	Lumens	3,004	6,007	9,011	12,015
n∜V	BUG Rating	B2-U0-G2	B3-U0-G3	B3-U0-G3	B3-U0-G3
SLL/SLR	Lumens	2,693	5,387	8,080	10,774
SLL/SLK	BUG Rating	B1-U0-G2	B1-U0-G2	B1-U0-G3	B2-U0-G3

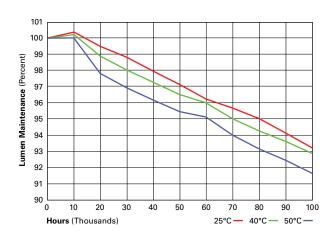
POWER AND LUMENS BY BAR COUNT (7 LED LIGHTBARS)

Number of LightBARs		F01	F02	F03	F04
Drive Curre	ve Current 1A Drive Current				
Power (Wa	tts)	26W 55W 78W 10			102W
Current @	120V (A)	0.22	0.46	0.66	0.86
Current @	277V (A)	0.10	0.21	0.29	0.37
Power (Wa	tts)	32W	60W	85W	105W
Current @	347V (A)	0.11	0.19	0.28	0.30
Current @	480V (A)	0.09	0.15	0.21	0.22
T2	Lumens	2,475	4,951	7,426	9,902
12	BUG Rating	B1-U0-G1	B2-U0-G2	B2-U0-G2	B3-U0-G3
Т3	Lumens	2,465	4,930	7,395	9,859
13	BUG Rating	B1-U0-G1	B2-U0-G2	B2-U0-G2	B3-U0-G3
T4	Lumens	2,426	4,852	7,278	9,704
14	BUG Rating	B1-U0-G1	B1-U0-G2	B1-U0-G2	B2-U0-G2
5ΜΩ	Lumens	2,565	5,131	7,696	10,262
SWICE	BUG Rating	B2-U0-G1	B3-U0-G1	B3-U0-G1	B3-U0-G2
5WQ	Lumens	2,531	5,061	7,592	10,123
SWG	BUG Rating	B2-U0-G1	B3-U0-G1	B3-U0-G2	B4-U0-G2
5ΧΩ	Lumens	2,553	5,105	7,658	10,210
3AQ	BUG Rating	B2-U0-G1	B3-U0-G2	B3-U0-G3	B4-U0-G3
SL2	Lumens	2,417	4,834	7,251	9,668
SLZ	BUG Rating	B1-U0-G1	B1-U0-G1	B1-U0-G2	B2-U0-G2
SL3	Lumens	2,451	4,901	7,352	9,803
SLS	BUG Rating	B1-U0-G1	B1-U0-G1	B1-U0-G2	B2-U0-G2
SL4	Lumens	2,379	4,758	7,138	9,517
	BUG Rating	B1-U0-G1	B1-U0-G2	B1-U0-G2	B2-U0-G2
RW	Lumens	2,480	4,959	7,439	9,918
	BUG Rating	B1-U0-G1	B2-U0-G2	B3-U0-G3	B3-U0-G3
SLL/SLR	Lumens	2,224	4,447	6,671	8,894
SLL/SLK	BUG Rating	B1-U0-G1	B1-U0-G2	B1-U0-G3	B1-U0-G3

LUMEN MAINTENANCE

Ambient Temperature	25,000 Hours*	50,000 Hours*	60,000 Hours*	100,000 Hours	Theoretical L70 (Hours)
25°C	> 99%	> 97%	> 96%	> 93%	> 450,000
40°C	> 98%	> 97%	> 96%	> 92%	> 425,000
50°C	> 97%	> 96%	> 95%	> 91%	> 400,000

^{*} Per IESNA TM-21 data.



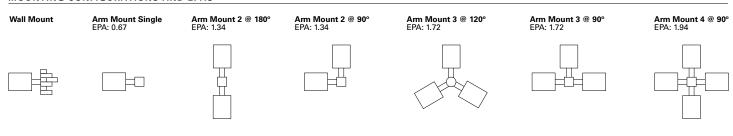
LUMEN MULTIPLIER

Ambient Temperature	Lumen Multiplier		
10°C	1.02		
15°C	1.01		
25°C	1.00		
40°C	0.99		
50°C	0.96		

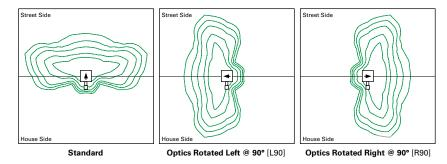


page 3 RDG RIDGEVIEW

MOUNTING CONFIGURATIONS AND EPAS



OPTIC ORIENTATION

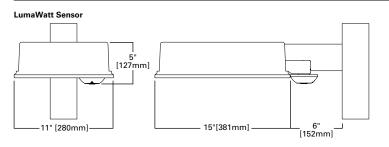


DRILLING PATTERNS

TYPE "R" WALL MOUNT (WM) 2-5/16" [59mm] 1-1/16" [27mm] 2-1/8" [54mm] 3/4" [19mm] Dia. Hole

(2) 5/8" [16mm] Dia. Holes 4-3/8" [111mm]-

OPTIONAL WIRELESS CONTROL



page 4 **RDG** RIDGEVIEW

ORDERING INFORMATION

Sample Number: RDG-E04-LED-E-U-T3-BZ

Product Family 1, 2	Number of LightBARs 3, 4	Lamp Type	Ballast Ty	pe Voltage		Distribution	Color
RDG=Ridgeview BAA-RDG=Ridgeview Buy American Act Compliant 21 TAA-RDG=Ridgeview Trade Agreements Act Compliant 21	E01=(1) 21 LED LightBAR E02=(2) 21 LED LightBARs E03=(3) 21 LED LightBARs E04=(4) 21 LED LightBARs F01=(1) 7 LED LightBAR F02=(2) 7 LED LightBARs F03=(3) 7 LED LightBARs F04=(4) 7 LED LightBARs	LED=Solid State Light Emitting Diodes	E=Electro D=Dimmi		120-277V)	T2=Type II T3=Type III T4=Type IV SL2=Type II with Spill Control SL3=Type III with Spill Control SL4=Type IV with Spill Control RW=Rectangular Wide 5MQ=Type V Square Medium 5WQ=Type V Square Wide SXQ=Type V Square Extra Wide SLL=90° Spill Light Eliminator Left SLR=90° Spill Light Eliminator Right	AP=Grey BZ=Bronze BK=Black DP=Dark Platinum GM=Graphite Metallic WH=White
Options (Add as Suffix)	Options (Add as Suffix)			Accessories (Order Separately) 19, 22			
R90=Optics Rotated Right 90° L90=Optics Rotated Left 90° 4=NEMA Twistlock Photocontrol Receptacle 4N7=7-PIN NEMA Twistlock Photocontrol Receptacle 7 U=UL and cUL Listed 2L=Two Circuits® 7030=70 CRI / 3000K® 7050=70 CRI / 5000K® 7050=70 CRI / 5700K® 8030=80 CRI / 3000K® WM=Wall Mount Arm 10 P=Button Type Photocontrol 11 BBLEDCLD=UL924 Cold Battery Backup (Specify Voltage) 12 HA=50°C High Ambient Temperature Rating 13 MS-LXX=Motion Sensor for ON/OFF Operation 14 MS/X-LXX=Motion Sensor for Bi-Level Switching 7.15 DIMRF-LW=Enlighted Wireless Sensor, Wide Lens for 8' - 16' Mounting Height 7.16,17 DIMRF-LN=Enlighted Wireless Sensor, Narrow Lens for 16' - 40' Mounting Height 7.16,17 LCF=LightBAR Cover Plate Matches Housing Finish HSS=Factory Installed House Side Shield 18		SA1175-XX=Single Tenon Adapter for 3-1/2" O.D. Tenon SA1176-XX=2@180° Tenon Adapter for 3-1/2" O.D. Tenon SA1177-XX=3@120° Tenon Adapter for 3-1/2" O.D. Tenon SA1177-XX=3@120° Tenon Adapter for 3-1/2" O.D. Tenon SA1179-XX=2@90° Tenon Adapter for 3-1/2" O.D. Tenon SA1180-XX=2@120° Tenon Adapter for 3-1/2" O.D. Tenon SA1181-XX=3@90° Tenon Adapter for 3-1/2" O.D. Tenon SA1181-XX=3@90° Tenon Adapter for 3-1/2" O.D. Tenon SA1182-XX=Single Tenon Adapter for 2-3/8" O.D. Tenon SA1183-XX=2@180° Tenon Adapter for 2-3/8" O.D. Tenon SA1184-XX=3@120° Tenon Adapter for 2-3/8" O.D. Tenon SA1186-XX=4@90° Tenon Adapter for 2-3/8" O.D. Tenon SA1186-XX=2@90° Tenon Adapter for 2-3/8" O.D. Tenon SA1186-XX=3@90° Tenon Adapter for 2-3/8" O.D. Tenon OA/RA1016=NEMA Twistlock Photocontrol - Multi-Tap OA/RA1014=NEMA Twistlock Photocontrol - 120V OA1223=10kV Circuit Module Replacement OA/RA1013=Photocontrol Shorting Cap LB/HSS-07=Field Installed House Side Shield for "E" LightBARs 18.20 LB/HSS-07=Field Installed House Side Shield for "F" LightBARs 18.20					

NOTES

- 1. Customer is responsible for engineering analysis to confirm pole and fixture compatibility for all applications. Refer to our white paper WP513001EN for additional support information.
- 2. 6" Arm and round pole adapter included with fixutre
- 3. 21 LED LightBAR powered at 350mA, 7 LED LightBAR powered at 1A.
- 4. Lumen values based upon 4000K CCT, 350mA or 1A drive current, 25°C ambient operating temperature.
- 5. Not available with two circuit option.
- 6. Only for use with 480V Wye systems. Per NEC, not for use with ungrounded systems, impedance grounded systems or corner grounded systems (commonly known as Three Phase Three Wire Delta, Three Phase Four Wire Delta and Three Phase Two Wire Corner Grounded Delta systems).
- 7. Order with dimming driver.
- 8. 2L option not available in 347V or 480V. Low-level output varies with LightBAR count. Requires quantity of two or more LightBARs.
- 9. Extended lead times apply. See website for IES files.
- 10. Wall mount arm and mounting plate included with fixture
- 11. Specify voltage. Available in 120, 277, 208 or 240V.
- 12. Specify 120V or 277V. Available with E01 or F01 configurations only. 25°C ambient operating temperature.
- 13. HA not available with BBLEDCLD or MS-LXX or MS/X-LXX options. Limit three LightBARs with HA option.
- 14. Sensor housed in external box mounted to the luminaire. Replace XX with mounting height in feet for proper lens selection (e.g., MS-L20). Not available with HA option. Consult factory for more information. 15. Motion sensor for bi-level switching. Sensor housed in external box mounted to the luminaire. Available in E02-E04 and F02-F04 configurations. Replace X with number of bars operating in low output mode (must
- select a number of bars at least one less than the number of bars in the fixture to operate in low output mode) and replace XX with fixture mounting height for proper lens selection (e.g., MS/3-L20). Not available with HA option. Consult factory of more information.
- 16. Enlighted wireless sensors are factory installed only requiring network components RF-EM-1, RF-GW-1 and RF-ROUT-1 in appropriate quantities. See www.cooperlighting.com for Enlighted application information
- 17. Only available in pole mount configuration.
- 18. Only for use with SL2, SL3 and SL4 distributions. Not available with L90 or R90 options.
- 19. Replace XX with color designation.
 20. One required for each LightBAR. Not available with L90 or R90 options
- 21. Only product configurations with these designated prefixes are built to be compliant with the Buy American Act of 1933 (BAA) or Trade Agreements Act of 1979 (TAA), respectively. Please refer to <u>DOMESTIC PREFERENCES</u> website for more information. Components shipped separately may be separately analyzed under domestic preference requirements.

 22. Accessories sold separately will be separately analyzed under domestic preference requirements. Consult factory for further information.

