369921g 1 07.18.18


#### **New Architectural Accessories**

New Architectural accessories provide a clean, consistent aesthetic by allowing accessories to be added to the Palladiom and GRAFIK T product lines.


#### **Features**

- Able to be ganged with Palladiom keypads and GRAFIK T controls.
- Faceplates available in a variety of colors and finishes.
- Plastic receptacles used with all colors and finishes.
- Tamper resistant.
- Side or back wire installation capable.
- 125 V∼ only (U.S. style wallbox).
- Compatible with Lutron New Architectural faceplates only.


**Note:** For applications requiring GFCI receptacles with Palladiom and GRAFIK T devices, refer to the Using Ground Fault Circuit Interrupters with New **Architectural Controls and Accessories** Application Note #681 (048681) at www.lutron.com.







20 A Duplex Receptacle



15 A **USB** Receptacle

## Colors and Finishes

#### **Architectural Architectural Metal** Matte Finishes Finishes (faceplate only)1 Almond Bright Polished Graphite PG<sup>2,5</sup> Nickel ALBeige Satin Chrome BE SC<sup>2</sup> Black Satin Nickel ΒI SN<sup>2</sup> Brown Bright Brass BR BB<sup>2</sup> Gray Bright Chrome BC<sup>2</sup> GR Light Almond Satin Brass LA SB<sup>2</sup> Ivorv **Architectural Glass** IV Finish (faceplate only) Clear White Glass Sienna CWH3 Taupe Clear Black Glass TP CBL<sup>4</sup> White WH

- Due to printing limitations, colors and finishes shown cannot be guaranteed to perfectly match actual product colors.
- Color chip keychains are available for more precise color matching:
  - Architectural Matte Finishes: AM-CK-1
  - Architectural Metal Finishes: AMTL-CK-1
- For antique finishes please contact your local Lutron Customer Service representative.
- <sup>1</sup> Architectural Metal finishes are not available for GRAFIK T RF C•L Hybrid Keypads.
- <sup>2</sup> Receptacle will be matte black when purchased with metal faceplate.
- 3 Receptacle will be gloss white when purchased with white glass faceplate.
- <sup>4</sup> Receptacle will be gloss black when purchased with black glass faceplate. <sup>5</sup> Polished Graphite finishes are not available for GRAFIK T products.

#### **LUTRON** SPECIFICATION SUBMITTAL

<b>ELUTRON</b>	SPECIFICATION SUBMITTAL	Page:
Job Name:	Model Numbers:	
Job Number:		

369921g 2 07.18.18

## **Specifications**

## Regulatory Approvals

- Lutron Quality Systems registered to ISO 9001:2015.
- cULus listed devices
- NOM Certified
- All receptacles comply with UL498
- USB receptacle complies with UL1310

#### Ratings

- Duplex receptacle
  - $-15 A 125 V \sim 60 Hz$
  - $-20 \text{ A} 125 \text{ V} \sim 60 \text{ Hz}$
  - Capable of being wired in a split feed installation
  - Fork terminal capable
- USB receptacle
  - $-15 A 125 V \sim 60 Hz$
  - Can be wired to a 20 A, 125 V circuit
  - USB 3.8 A\* 5 V== dual output Type A 2.0 (3.8 A is the combined output of both ports)
  - Dielectric withstand: 1500 V ∼ for 1 minute
  - Off state power consumption: 0.1 W
  - USB ports: Rated for minimum 10,000 insertions and removals

**SPECIFICATION SUBMITTAL** 

- Complies with battery charging specification BC1.2
- Compatible with USB 1.1/2.0/3.0 devices

#### **Terminals**

- Each terminal accepts up to two 14 AWG to 10 AWG (1.5 mm<sup>2</sup> to 6.0 mm<sup>2</sup>) wires.
- Side or back wire installation capable.
- Solid or stranded wires.
- Copper wires only.

#### **Environment**

- Ambient operating temperature: 32 °F to 104 °F (0 °C to 40 °C)
- Maximum 90% non-condensing relative humidity
- Indoor use only

#### Mounting

- Typical U.S. style wallbox dimensions: 3.0 in (76 mm) H x 2.0 in (51 mm) W x 2.5 in (64 mm) D
- See Mounting Diagrams on page 11 for more details.
- When ganging receptacles with low-voltage keypads, the installation should be in accordance with all local and national codes. Separation from low-voltage wiring must be maintained.

<b>LUTRON</b> SPECIFICAT	ION SUBMITTAL	Page:
Job Name:	Model Numbers:	
Job Number:		

<sup>\*</sup> Charging certain combinations of devices from the USB ports, may result in currents greater than the 3.8 A product rating.

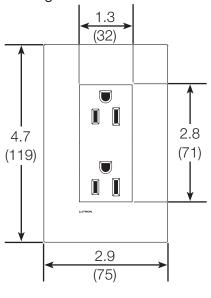
369921g 3 07.18.18

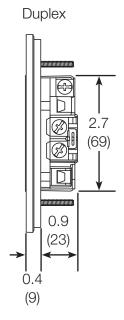
## **Dimensions**

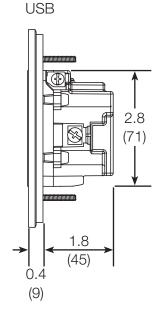
## U.S. Style

Measurements shown as: in (mm)






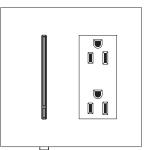




## Multi-Gang

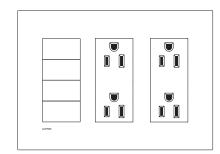
2-Gang 4.8 (122) W x 4.7 (119) H

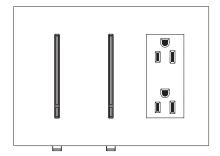




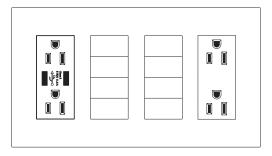
Job Name:

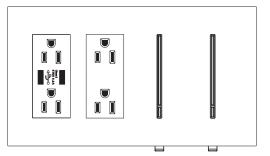






4-Gang 8.4 (213) W x 4.7 (119) H





Page:

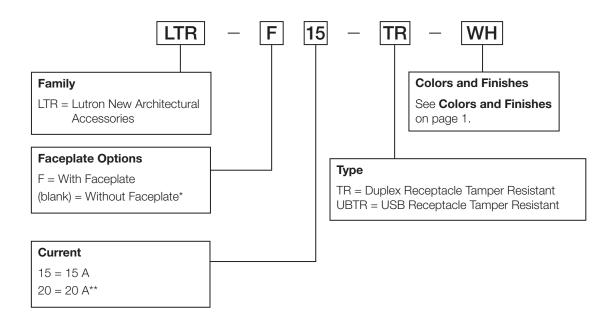
## **LUTRON** SPECIFICATION SUBMITTAL

Model Numbers:

Job Number:	

369921g 4 07.18.18

# How to Build an Accessory Model Number



#### Notes:

- Matte finishes are available with or without a faceplate. Receptacle and faceplate will be the same color/finish.
- Glass finishes are available with or without a faceplate. When glass finish is ordered, the receptacle will be gloss and coordinate with the faceplate color.
- Metal finishes are only available with a faceplate. When metal finish is ordered, the receptacle will be matte black.

Faceplate Finish	Faceplate Availability	Receptacle Color/Finish
Matte	With or without	Same as faceplate
Glass	With or without	Coordinate with faceplate. Gloss.†
Metal	With	Matte black

#### **LUTRON** SPECIFICATION SUBMITTAL

Job Name:	Model Numbers:	
Job Number:		

<sup>\*</sup>For use in multi-gang installations. For multi-gang metal applications, receptacles must be ordered without a faceplate and in one of the architectural matte finishes (see **Colors and Finishes** on page 1). Receptacles are compatible with Lutron New Architectural faceplates only.

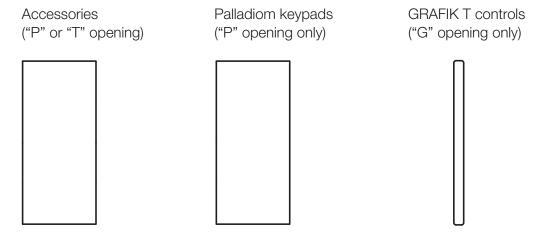
<sup>\*\*</sup>Only available for duplex receptacles. Not available for USB receptacles.

<sup>†</sup>Only gloss receptacles can be used with glass faceplates. Other receptacle colors will not fit into glass faceplates.

369921g 5 07.18.18

# How to Build a Multi-Gang Faceplate Kit Model Number

## Step 1: Identify the components in the application and which faceplate openings are needed



## Step 2: Determine which faceplate kit is best for the application

a. When ganging with Palladiom keypads or receptacle-only applications (see page 6 for more details)

b. When ganging with GRAFIK T controls (see page 7 for more details)

Note: Palladiom keypads and GRAFIK T controls cannot be ganged together.

Continued on next page...

**LUTRON** SPECIFICATION SUBMITTAL

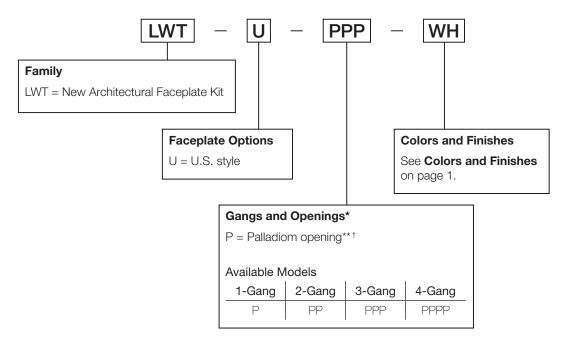
Job Name:	Model Numbers:
Job Number:	

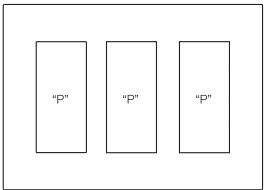
369921g 6 07.18.18

# How to Build a Multi-Gang Faceplate Kit Model Number (Continued)

## Step 3: Build appropriate faceplate model number

a. When ganging with Palladiom keypads or receptacle-only applications





Job Number:

Continued on next page...

**LUTRON** SPECIFICATION SUBMITTAL Page:

Job Name: Model Numbers:

<sup>\*</sup>Repeat letter designation for each number of openings (4 maximum).

<sup>\*\*</sup>New Architectural accessories will fit into "P" openings when ganging with Palladiom keypads.

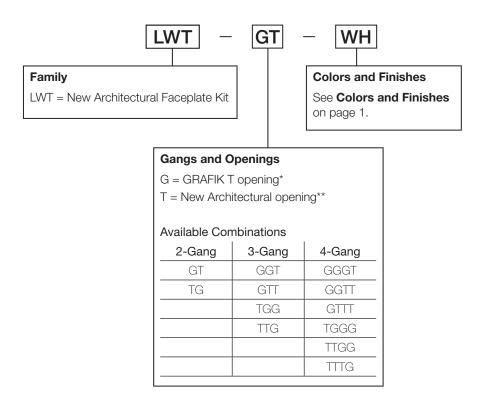
<sup>†</sup>Palladiom keypads will only fit into "P" openings.

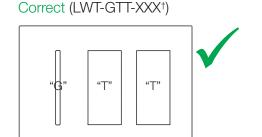
369921g 7 07.18.18

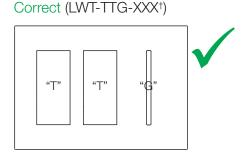
# How to Build a Multi-Gang Faceplate Kit Model Number (Continued)

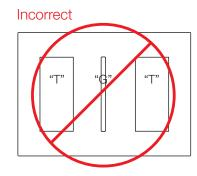
## Step 3: Build appropriate faceplate model number (Continued)

b. When ganging with GRAFIK T controls









Step 4: See Colors and Finishes on page 1 to determine the desired color code

## **LUTRON** SPECIFICATION SUBMITTAL

Job Name:	Model Numbers:
Lab Marada a	
Job Number:	

<sup>\*</sup>GRAFIK T controls will only fit into "G" openings.


<sup>\*\*</sup>New Architectural accessories will fit into "T" openings when ganging with GRAFIK T controls.

 $<sup>^{\</sup>scriptscriptstyle \dagger}$  "XXX" in the model number represents color/finish code. See Colors and Finishes on page 1.

369921g 8 07.18.18


# **Examples of How to Select a New Architectural Accessory**

#### Example 1: 15 A Duplex Receptacle with Faceplate in Matte White Order: **Model Number** Quantity Description Mount 15 A Duplex Receptacle with Faceplate in LTR-F15-TR-WH 1 Wallbox Matte White




Example 2:			
15 A USB Receptacle in Matte Black with Satin Nickel Faceplate			
Order:			
Model Number Quantity		Description	Mount
LTR-F15-UBTR-SN	1	15 A USB Receptacle in Matte Black with	Wallbox

Satin Nickel Faceplate



Example 3:			
15 A USB Receptacle and 15 A		Duplex Receptacle with Satin Nickel Facep	late
Order:			
Model Number	Quantity	Description	Mount
LTR-15-UBTR-BL* 1		15 A USB Receptacle in Matte Black	
LTR-15-TR-BL*	1	15 A Duplex Receptacle in Matte Black	Wallbox
LWT-U-PP-SN	1	2-Gang Faceplate in Satin Nickel	



Continued on next page...

<b>MALLITEON</b>	SPECIFICATION SUBMITTA	ı
	SPECIFICATION SUBMITTAL	1


:	<b>LUTRON</b> SPECIFICATION	N SUBMITTAL	Page:
I	Job Name:	Model Numbers:	
ı	Job Number:		

<sup>\*</sup>Accessories are ordered in Black (BL) when used with metal faceplates.

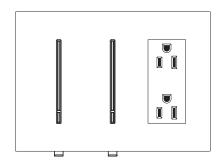
369921g 9 07.18.18

# Examples of How to Select a New Architectural Accessory (Continued)

#### Example 4: 4-Button Quantum Palladiom Keypad and 15 A Duplex Receptacle in Satin Nickel **Faceplate** Order: Model Number Quantity Description Mount 4-Button Quantum Palladiom Keypad in Satin QWP-B-4W-SN 1 Nickel Wallbox LTR-15-TR-BL\* 1 15 A Duplex Receptacle in Matte Black LWT-U-PP-SN 1 2-Gang Faceplate in Satin Nickel



ers and 15	A Duplex Receptacle in White Glass Facep	late
Quantity	Description	Mount
2	GRAFIK T Dimmer in White	
1	15 A Duplex Receptacle in Gloss White	Wallbox
1	3-Gang Faceplate in Clear White Glass	
	Quantity	2 GRAFIK T Dimmer in White 1 15 A Duplex Receptacle in Gloss White



## **LUTRON** SPECIFICATION SUBMITTAL

Job Name:	Model Numbers:
Job Number:	

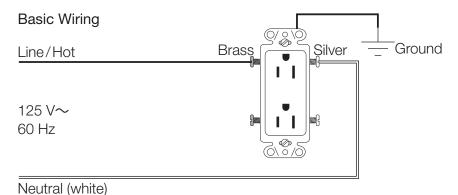
<sup>\*</sup>Accessories are ordered in Black (BL) when used with metal faceplates.

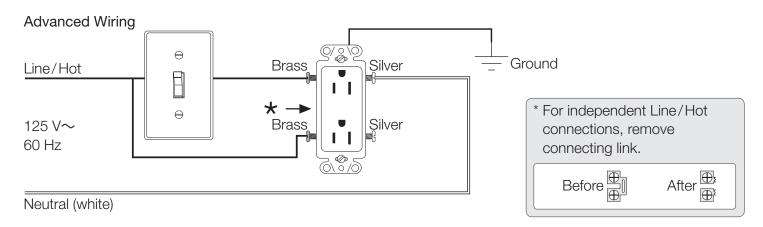
<sup>\*\*</sup>Accessories are ordered in Gloss White (CWH) when used with glass faceplates.

369921g 10 07.18.18

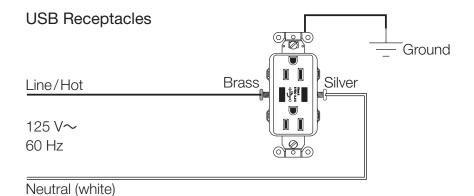
## Wiring Diagrams

Duplex Receptacles (15 A shown)





**Note:** Switch controls upper receptacle.

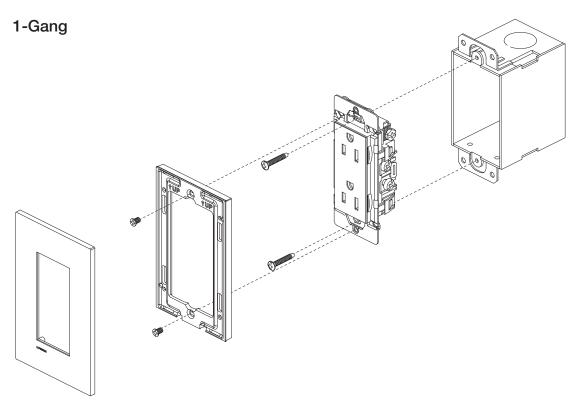


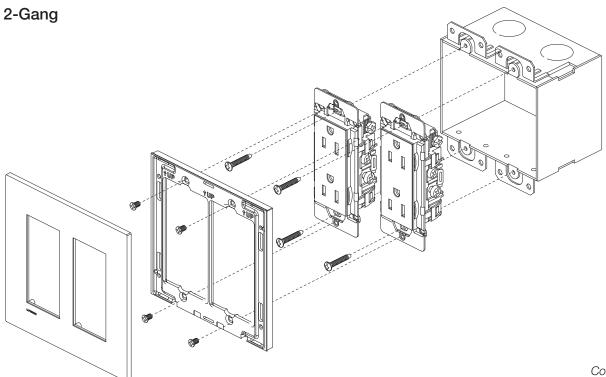
**Note:** Top and bottom receptacles cannot be split apart into independent Line/Hot and Switched Hot connections.

# | SPECIFICATION SUBMITTAL | Page: | Job Name: | Model Numbers: | Job Number: | Job Num

369921g 11 07.18.18

# **Mounting Diagrams**





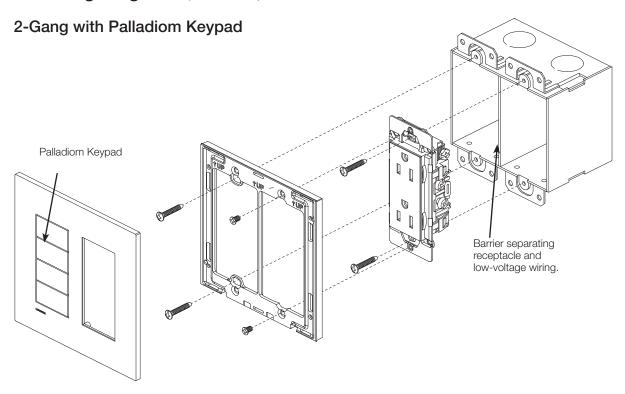
Continued on next page...

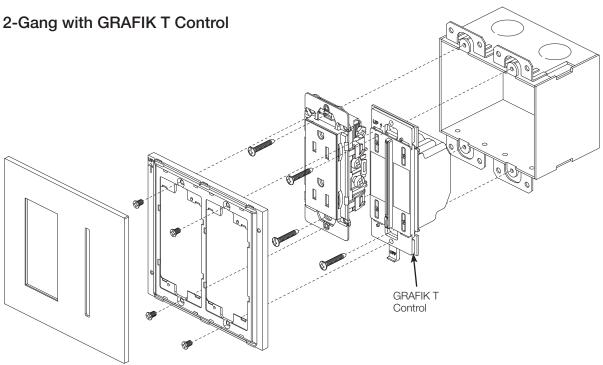
## **LUTRON** SPECIFICATION SUBMITTAL

ı	Job Name:	Model Numbers:
ı		
ı		
ı	Job Number:	

369921g 12 07.18.18

# Mounting Diagrams (Continued)





☼Lutron, Lutron, C●L, Palladiom, and Quantum are trademarks of Lutron Electronics Co., Inc., registered in the U.S. and other countries.
GRAFIK T is a trademark of Lutron Electronics Co., Inc.

## **LUTRON** SPECIFICATION SUBMITTAL

Job Name:	Model Numbers:
Job Number:	