

Traditional KLV188

12 Volt Die-Cast Aluminum, LED

revision 2/11/15 • kl_klv188_spec.pdf

Type: Job: Fixture Catalog number:		Mounting Options:	Approvals:
	/	_	Date:
Fixture Module and Finish	Hood and Finish	Ordered Separately from Fixture See page 2	Page: 1 of 3

Specifications

Hood: Spun aluminum with low copper alloy aluminum die-cast reflector and hinge assembly. The hood is painted to order and the reflector is always painted white. The hood reflector assembly is removable with a no-tool stainless steel snap latch. Hood is available in three styles: Pagoda, Cone, and Mushroom.

Husk: Die-cast low copper alloy aluminum with stainless steel hinge / latch assembly.

Globe: Fluted glass.

Stem: 8" schedule 40 aluminum pipe with ½" NPT at bottom plus solid brass locknut for secure mounting.

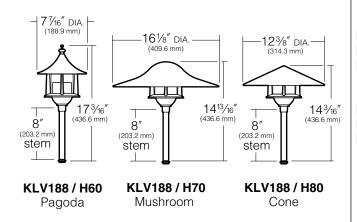
Wiring: 3' No. 18-2 12 Volt cable with fork connectors.

Optical System: A total of 3 LED emitters configured in a rectangular array comprised together as a module. Available in 3000K, 4200K and 5100K.

Driver: Constant current electronic driver. Available in 12V input. -40°F. starting temperature. All drivers are Underwriters Laboratories recognized.

Finish: Each luminaire receives a fade and abrasion resistant, electrostatically applied, thermally cured, triglycidal isocyanurate (TGIC) polyester powdercoat finish. Standard colors include **(BL)** Black, **(DB)** Dark Bronze, **(WH)** White, **(PS)** Platinum Silver, **(SG)** Stealth Gray, **(LG)** Light Gray, and **(CC)** Custom Color (Include RAL#).

Certification: UL Listed to U.S. and Canadian safety standards for wet locations.



HUBBELL
HUBBELL LIGHTING, INC.

NOTE: Fixture modules and hoods may be ordered separately.



ORDERING INFORMATION				
Fixture ¹	Source		Finish	
☐ KLV188/3L3KUV/BL	5.2W, 3 LI	ED's, 3000K ¹	Alum/ Black	
☐ KLV188/3L4KUV/BL	5.2W, 3 LI	ED's, 4200K ¹		T
□ KLV188/3L5KUV/BL	5.2W, 3 LI	ED's, 5100K¹		
□ KLV188/3L3KUV/DB	5.2W, 3 LI	ED's, 3000K ¹	Alum/ Dark Broi	nze
☐ KLV188/3L4KUV/DB	5.2W, 3 LI	ED's, 4200K ¹		
☐ KLV188/3L5KUV/DB	5.2W, 3 LI	ED's, 5100K ¹		

□ **KLV188/3L3KUV/GR** 5.2W, 3 LED's, 3000K¹Alum/ Verde Green

□ KLV188/3L4KUV/GR 5.2W, 3 LED's, 4200K¹

☐ **KLV188/3L5KUV/GR** 5.2W, 3 LED's, 5100K¹

¹.43 Max Amps.

. 13 / tax / unpsi	
Pagoda Hood	Material/Finish
☐ H60BL	Alum/Black
☐ H60DB	Alum/Dark Bronze
☐ H60GR	Alum/Verde Green
Mushroom Hood	Material / Finish
☐ H70BL	Alum/Black
☐ H70DB	Alum/Dark Bronze
☐ H70GR	Alum/Verde Green
Cone Hood	Material / Finish
☐ H80BL	Alum/Black
☐ H80DB	Alum/Dark Bronze
☐ H80GR	Alum/Verde Green
å	
H60	H70 H80 📆
Pagoda	Mushroom Cone 8" Stem

KIM LIGHTING RESERVES THE RIGHT TO CHANGE SPECIFICATIONS WITHOUT NOTICE.



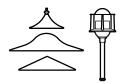
Traditional KLV188

12 Volt Die-Cast Aluminum, LED

revision 2/11/15 • kl_klv188_spec.pdf

Type:

Job: Page: 2 of 3



Mounting OptionsOrdered Separately from Fixture

Landscape Light Post by Engineered Products Co. Cat. No. EP17 No Option	PVC fixture molded in black with ½" NPT mount is corrosion free and UV resistant. Replaces EMT, conduit connectors and weatherproof boxes. 100% shatter resistant against denting and cracking. Angled bottom to eliminate cable congestion. 17½" post length	31/4" DIA (82.6 mm)
Low Voltage Spear Mount Cat. No. Finish KLV400BL Black KLV400DB Dark Bronze KLV400GR Verde Green No Option	Die-cast low copper aluminum with ½" NPSM fixture mount. Stainless steel set screw locks fixture into mount. Cable slot allows easy fixture mounting before or after installation in ground. Super TGIC powder coat paint over clear anodizing and titanated zirconium conversion coating. Spear Mounting in Concrete In addition to soil mounting, the KLV400 can be installed in a concrete footing for added stability and permanence.	72" NPSM Fixture (69.9 mm) Mount 115/32" Cable = (171.5 mm) Optional Concrete (by others)
Low Voltage Surface Mount Cat. No. Finish KLV405BL Black KLV405DB Dark Bronze KLV405GR Verde Green No Option	Die-cast low copper aluminum with ½" NPSM fixture mount. Stainless steel set screw locks fixture into mount. Two holes provided for flat head wood screws. Super TGIC powder coat paint over clear anodizing and titanated zirconium conversion coating.	Fixture Mount 21/4" DIA. (57.2 mm) PLAN Cable Slot 11/2" (38.1 mm)
Extension Module Cat. No. Finish KLV415BL Black KLV415DB Dark Bronze KLV415GR Verde Green No Option	For raising fixtures to a height above foliage for efficient and unobstructed operation. Constructed of 15%" diameter extruded aluminum with die-cast ends. ½" NPSM female thread on one end, and other end has a ½" NPSM solid brass nipple. Stainless steel allen head set screw locks fixture onto mount. Super TGIC powder coat paint over titanated zirconium conversion coating. Two modules may be stacked for additional height.	1/2" NPSM (41.3 mm) Fixture Mount 1/2" NPSM (234.9 mm) 1/2" NPSM Nipple
Transformer Options	See "12-15 Volt Variable Transformers" on kimlighting.com - l 12 Volt-120Volt section.	Product Specifications - Landscape

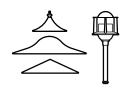


Traditional **KLV188**12 Volt Die-Cast Aluminum, LED

revision 2/11/15 • kl_klv188_spec.pdf

Type:

Job: Page: 3 of 3



Lumen Data

Spectroradiometric				
	3000K	4200K	5100K	
Correlated Color Temp. CCT (K)	2800 to 3175K	3800 to 4600K	4600 to 5600K	
Color Rendering Index (CRI)	≥75	≥70	≥65	

ELECTRICAL - Drive Current @350mA (3 LEDs)			
Volts	Amps	System Watts	
12	0.43	5.2	

Absolute Lumens (3 LEDs)		
Temperature	KLV188/3L*K	
3000K	64.5	
4200K	74.6	
5100K	82.5	

Lumens Per Watt (3 LEDs)		
Temperature	KLV188/3L*K	
3000K	12.4	
4200K	14.3	
5100K	15.9	