

Trac System Components Monopoints

Monopoints

Monopoints increase the versatility of Juno Trac fixtures by allowing them to be mounted where trac sections may not offer the best aesthetic or functional solution.

Outlet Box Monopoints



Catalog # T40WH T40BL T40SL T40GP

Finish White Black Silver Graphite

Description

• Mounts directly to outlet box • Accepts Juno 120V trac fixtures



Line Voltage Monopoint





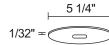
Catalog # T40F-WH T40F-BL T40F-SL

Finish White Black Silver

Description

• Mounts directly to outlet box • Accepts Juno 120V trac fixtures

Dimensions



Line Voltage Monopoint-Flush Mount



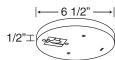
Catalog # T58WH T58BL T58SL

Finish White Black Silver NEW

Description

• Mounts directly to outlet box • Designed to be used with T537 or T538 Transformer

Dimensions



Low Voltage Monopoint





Catalog # T43WH T43BL

T43SL

White Black **NEW** Silver

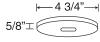
NEW Silver

Finish

Description

- Mounts directly to outlet box
- For use with MHv CMH trac fixtures and 18W or 39W Biax trac fixtures with elongated adapter box (ceiling mount only)

Dimensions





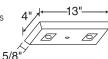


Line Voltage Duopoint

Catalog # Finish Description

• Mounts directly to outlet box **T41WH** White • Accepts two Juno 120V trac fixtures T41BL **NEW** Black T41SL

Dimensions



Special Monopoints



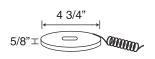
Catalog # T42WH T42BL

Finish White Black

Description

- For portable use • Accepts Juno 120V trac fixtures
- Supplied with 8' cord and plug

Dimensions



Weighted Base

