TRAC-LITES

Project:

Line and Low Voltage

Fixture Type: Location:

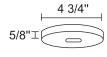
MONOPOINTS and SPECIAL MOUNTINGS

Contact/Phone:

PRODUCT DESCRIPTION

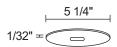
Special adapters permit the flexibility of mounting trac lights in various ways to meet special requirements.

Line Voltage Monopoint Adapters



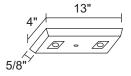
R40WH, R40BL, R40SL R40BZ

Monopoint Adapter. Mounts directly to outlet box. Accepts one 120V Juno trac fixture with standard size trac adapter. Specify R40N when using Trac fixtures that do not use standard size trac adapter.



T40F-WH, T40F-BL, T40F-SL

Flush Monopoint Adapter. Mounts directly to outlet box. Accepts one 120V Juno trac fixture with standard size trac adapter.



4 3/4"

T41WH, T41BL, T41SL

Duo-Point Adapter. Mounts directly to an outlet box. Accepts two 120V Juno trac fixtures with standard size trac adapter. Specify T41N when using Trac fixtures that do not use standard size trac adapter.



T42WH, T42BL

Weighted Base. For portable use. Supplied with 8' cord and plug. Accepts one 120V Juno trac fixture with standard size trac adapter. Specify T42N when using Trac aduptier. Specify 172.11 miles same in a standard size trac adapter.



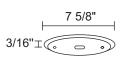
T46

Clamp/Monopoint Adapter. Clamps to pipe or planking up to 2 1/2" thick. Accepts 120V Juno trac fixture with standard size trac adapter. Supplied with 8' three-wire cord and plug.



T45WH, T45BL

Pin-Up/Monopoint Adapter. Supplied with 8' cord and plug. Accepts one 120V Juno trac fixture with standard size trac adapter.



T57WH

Monopoint Line Voltage Cover. Attaches one 120V trac fixture with standard size trac adapter directly to Juno's 6" recessed universal housings. Specify T57N when using Trac fixtures that do not use standard size trac adapter.

Product specifications subject to change without notice.

Line Voltage Coil - Cord Clamp-Ons



T132WH, T132BL

120V Monopoint with trac adapter for electrical connection to Trac. Accepts one 120V Juno trac fixture with standard size trac adapter. 2' Coil Cord extends to 5'. 1-3/4" Clamp opening.

T133WH, T133BL

120V Monopoint with male plug (120V) attaches to receptacle. Accepts one 120V Juno trac fixture with standard size trac adapter. 2' Coil Cord extends to 5'. 1-3/4" Clamp opening.

Line Voltage Extension Wands



TW12. TW18. TW24, TW36, TW48

Line Voltage Extension Wands (12", 18", 24", 36", 48") -For use with one or two circuit trac and line voltage monopoints. Accepts one 120V Juno trac fixture with standard size trac adapter. WH, BL, SL

TWS24WH, TWS24BL, TWS24SL

24" Wand with Slope Adapter Accepts one 120V Juno trac fixture with standard size trac adapter.

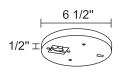
Line Voltage Sloped Ceiling Adapter



T95WH, T95BL, T95SL T95BZ

Sloped Ceiling Adapter. Attaches to trac, permitting Trac-Master or Trac-Lites Trac fixtures with standard size trac adapter to be hung vertically from sloped ceiling. 90° maximum adjustable.

Low Voltage Monopoint Adapter



R58WH, R58BL, R58SL

Monopoint Adapter for T537, T538 or Trac-Lites R Series Low-Voltage Power Packs Mounts directly to outlet box. Adapter is offset to accept all Power Pack styles. Power Pack latch locks in detent.



THIS SIDE INTENTIONALLY LEFT BLANK

