

Fixture Type:

Contact/Phone:

Project:

Location:

TRAC 12

Miniature Low Voltage Trac System

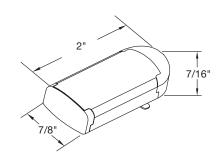
WarmDim® LED MODULES 12-VOLT AC

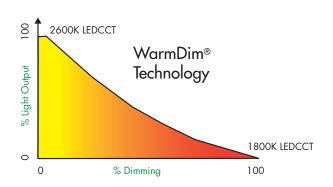


TL214LED-27K-WD

DIMENSIONS







PRODUCT DESCRIPTION

Miniature LED module approximates the lumen output and light distribution of 7W xenon lamps, utilizing approximately 15% of the energy and having a rated life of 50,000 hours. A unique combination of LEDs and electronic intelligence enables these WarmDim® modules to gradually shift to a warmer color temperature as they are dimmed. Available in an initial full-on color temperature of just less than 2700K, which gradually dims to 1800K as the input voltage is reduced, the white-light TL214LED-27K-WD is compatible with standard Trac 12 and Trac 12/25 trac operating with 12V AC power. The modules can be placed anywhere along the Trac, and the trac can be cut-to-length during installation, making Trac 12 LED Modules the most flexible, fully dimmable LED linear lighting choice.

PRODUCT SPECIFICATIONS

LED Unique, Patent Pending combination of LEDs produce a consistent, white light which warms when dimmed, similar to an incandescent lamp • 90 CRI typical at full-on brightness • Chromaticity range within a 3-step MacAdam ellipse.

Housing High temperature polycarbonate • Color-neutral, natural finish • Lightly diffused lens to optimize light dispersion.

Electrical Contacts Tempered phosphor bronze.

Trac Refer to specification sheets D3.1.0 and D3.1.1.

Transformers/Drivers Compatible with all 12VAC Trac 12 and Trac 12/25 Remote Mount Magnetic Transformers – refer to specification sheets D3.1.3 and D3.1.6 and D3.1.10
• Compatible with all 12VAC TL601E and TL602E Electronic Drivers – refer to specification sheets D3.1.8 and D3.1.9.

Dimming May be dimmed with dimmers tested and qualified by Juno for use with the non-resistive TL214LED Series load – see transformer/driver specifications for compatible dimmers
• Module color temperature begins at just less than 2700K at full-on brightness and warms to 1800K at the end of its dimming range • Consult factory for additional dimming information.

Warranty Warranty period is 5 years from date of purchase for LED components • Standard Juno Lighting Group product guarantee terms and conditions apply • Continuously operating the TL214LED above 12VAC will void the warranty.

Labels UL/cUL Listed.

Product specifications subject to change without notice.

ORDERING INFORMATION/PERFORMANCE DATA

Catalog Number	Full-On Color Temperature	Fully-Dimmed Color Temperature	Input Voltage	Wattage (Nominal)	Lumens	Efficacy (LPW)	Rated Life (Hours)
TL214LED-27K-WD	Approx. 2700K	1800K	12VAC	1.1W	43	39	50,000

Performance data, including Rated Life, is based on measurements of an individual module operating in a 25°C ambient. In practice, multiple modules used in a system will average slightly lower power consumption due to voltage drop within the system. Note: For operation at 11.5 volts multiply Lumens by 0.94.

This product is Patent Pending



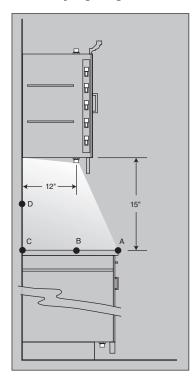
TRAC 12

Miniature Low Voltage Trac System

WarmDim® LED MODULES 12-VOLT AC

TL214LED-27K-WD

Cabinetry Lighting Guidelines



Over Cabinets Trac 12, using Tl214LED-27K-WD modules spaced 6" on-center, generally provides excellent indirect lighting. Placing the fixture at the front edge of the cabinet top will project light into the space and illuminate any displayed objects. Locate top of lamp even with top edge of cove molding to prevent a harsh shadow line.

Inside Cabinets Running Trac 12 vertically on the front inside of cabinets avoids the need to put trac on each shelf. TL214LED-27K-WD modules placed 4"- 6" on-center generally provide adequate lighting inside a cabinet.

Under Cabinets Placing Juno Trac 12 at the front lip of the cabinet conceals the fixture from view, minimizes veiling reflections, and provides maximum light on the working area of the countertop.

Footcandles on Horizontal Work Surface*								
	Approx.	O.C		Footcandles				
Catalog #	Color Temp	Spacing	Α	В	С	D		
TL214LED-27K-WD	2700K	2"	41	108	62	51		
TL214LED-27K-WD	2700K	3″	27	72	41	34		
TL214LED-27K-WD	2700K	4"	20	54	31	26		
TL214LED-27K-WD	2700K	6"	14	36	21	17		

^{*}Data shown is for operation at 12-volts. For operation at 11.5-volts, multiply by 0.94.

Kick Spaces TL214LED-27K-WD modules spaced 4'' on-center generally provides adequate kick space lighting. Wider spacings can be used when the distance from the trac to the floor is greater than 4'' or when even illumination is not required.

Note: Shiny flooring or countertops may cause lamp image reflections.

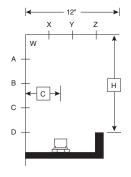
TRAC 12

Miniature Low Voltage Trac System

WarmDim® LED MODULES 12-VOLT AC

TL214LED-27K-WD

Cove Lighting



Footcandles on Vertical and Horizontal Planes*

Lamp Spacing	Cove	Cove Footcandles on Vert. Plane (Wall)				Footcandles on Horiz. Plane (Ceiling)				
from Wall C	Spacing	Height H	Α	В	С	D	W	Х	Υ	Z
TL214LED-27K	-WD									
3"	3″	6"	143	164	159	119	206	243	174	101
3"	3″	9″	84	108	141	95	149	160	132	90
3"	3″	12"	54	71	120	87	110	116	103	79
4"	4"	6"	104	107	95	75	130	177	151	90
4"	4"	9"	67	79	82	56	103	118	107	78
4"	4"	12"	45	58	76	48	80	88	82	65

Placement Guidelines

 For uniform illumination o.c. lamp spacing must be equal to or less than lamp spacing from wall "C"

LUMENS PER FOOT*

	Lamp Spacing					
Catalog No.	2"	3"	4"	6"		
TL214LED-27K-WD	258	172	129	86		

MAXIMUM TRAC RUN LENGTH**

		Lamp Spacing				
Catalog No.	Transformer	2"	3″	4"	6"	
TL214LED-27K-WD	Electronic	9′	12′	13′	16′	
ILZ I 4LED-Z/ K-WD	Magnetic	24′	30′	32′	42′	

^{*}Data shown is for operation at 12-volts. For operation at 11.5-volts, multiply by 0.94.



^{**}Based on 20% maximum light output decrease between first and last fixture on trac due to voltage drop; to utilize full capacity of trac and transformers, individual transformer circuits may have to feed multiple runs using separate feed points.

THIS SIDE INTENTIONALLY LEFT BLANK

