Project	Catalog #	Туре	
Prepared by	Notes	Date	



# **HALO**

# **LT6 Direct Mount**

6" LED Direct Mount Module 800 Lumen Series

**Typical Applications** 

Residential

# Interactive Menu

- Order Information page 2
- Product Specifications page 2
- Energy Data page 3
- · Product Warranty

# **Product Certification**











Refer to ENERGY STAR® Certified Products List.
Can be used to comply with California Title 24 High Efficacy requirements.
Certified to California Appliance Efficiency Database under JA8.

# **Product Features**







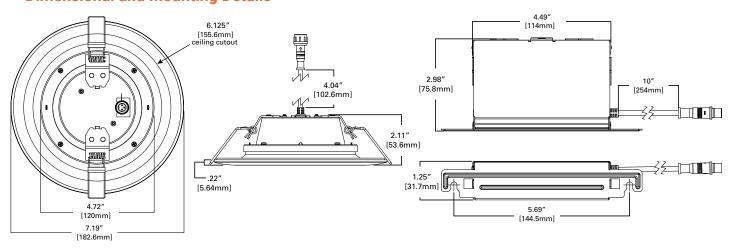




# **Top Product Features**

- Selectable CCT: 2700K, 3000K, 3500K or 3000K, 4000K, 5000K
- Smooth splay
- · Direct mount does not require recessed housing or junction box
- Dimmable down to 10%
- · Perfect for new construction or remodel work

# **Dimensional and Mounting Details**





HALO LT6 Direct Mount

### **Order Information**

### SAMPLE ORDER NUMBER: LT6089FS351EWHDMR

Module	Lumens	CRI/CCT	Driver	Finish	Mounting	Packaging
Module	Lumens	CRI/CCT	Driver	Finish	Mounting	Packaging
LT6 = 6-inch LED direct mount module	08 = 800 lumens (nominal)	<b>9FS23</b> = 90 CRI min, 2700K, 3000K, 3500K selectable CCT <b>9FS35</b> = 90 CRI min, 3000K, 4000K, 5000K selectable CCT	<b>1E</b> = 120V 60Hz, LE & TE phase cut 10% dimming	<b>WH</b> = Matte White flange	DM = Direct Mount	R = Recyclable 4-color unit carton

#### Accessories

#### Accessories

HL6RSMF = 6" round and square mounting frame

Extension Cable | seleCCTable Driver/Jbox HLB06FSEC = 6 ft. extension cable HLB12FSEC = 12 ft. extension cable HLB20FSEC = 20 ft. extension cable

# **Specification Features**

#### Module

- LED module consists of LED array, optical assembly, driver and self-flanged trim
- · Smooth splay style trim
- Achieving L70 at 35,000 hours in IC and non-IC applications
- Injection molded plastic construction is impact resistant and non-corrosive
- Non-conductive construction meets most local code 'dead front' requirements

### Gaskets

 Closed cell gasket achieves restrictive airflow requirements without additional caulking

### **LED Array**

- A plurality of low power LEDs provide a uniform source with high efficiency and long life
- Available in 90 CRI minimum, R9 greater than 50 and color accuracy within 4 SDCM provide color accuracy and uniformity
- Available in 3-color selectable CCT: choose 2700K, 3000K, 3500K or 3000K, 4000K, 5000K

### **Optical Assembly**

- Optical assembly provides wide distribution useful for general and task lighting
- Diffuse injection molded lens with contoured profile provides uniformity and a familiar lamp like appearance
- Meets ENERGY STAR® color angular uniformity requirements

#### Junction Box

- Die formed metal driver / junction box with captive hinged junction box cover
- Listed for (6) #12 AWG 90° C splice conductors, 2-in, 2-out plus (2) ground
- (4) 1/2" conduit pry-outs
- Accepts 14-2, 14-3, 12-2, 12-3 U.S. and 14-2, 14-3, 12-2 Canadian NM cable
- (3) wire nuts for quick and reliable mains voltage connections
- Integral mounting facilitates direct mounting to building structure or mounting frame

### Driver

- Integral 120V 60 Hz constant current driver provides high efficiency operation
- Continuous, flicker-free dimming from 100% to 10% with select leading or trailing edge 120V phase cut dimmers – consult dimming guide for more information
- Consult dimmer manufacturer for compatibility and conditions of use

### Installation

- Can be installed in 3/8" to 1-1/4" thick ceilings
- Round ceiling cutout
- Heat treated springs hold fixture fitting securely in the ceiling eliminating light leaks
- Can be removed from below the ceiling for service or replacement

#### Compliance

- UL Certified for US and Canada type IC suitable for direct contact with air permeable insulation
- Not recommended for use in direct contact with spray foam insulation, reference NEMA LSD57-2013
- Wet location listed and IP55 ingress protection rated
- · Air-tite per ASTM-E283
- Suitable for use in clothes closets when installed in accordance with the NEC 410.16 spacing requirements
- EMI/RFI emissions per FCC 47CFR Part 15 consumer limits
- · Contains no mercury or lead and RoHS compliant
- Photometric testing in accordance with IES LM79-08
- Lumen maintenance projections in accordance with IES LM-80-08 and TM-21-11
- Can be used for State of California Title 24 high efficacy LED compliance under JA8, reference Modernized Appliance Efficiency Database System (MAEDBS) for 2019 JA8 High Efficacy Lighting
- ENERGY STAR® certified, reference "Certified Light Fixtures" database

### Warranty

 Five year limited warranty, consult website for details. www.cooperlighting.com/legal



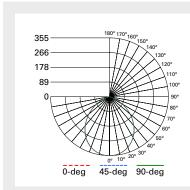
HALO LT6 Direct Mount

# **Energy Data**

LT6089FS231EWHDMR			
Lumens	800 Series		
Input Voltage	120V		
Input Current	74 (mA)		
Input Power	8.3 (W)		
Efficiency	97.0 (LPW)		
Inrush (A)	1.48 A @ 65 μS		
THD:	≤ 20%		
PF:	≥ 0.90		
T Ambient	-30° - +40°C		
Sound Rating	≤ 22 dba		

LT6089FS351EWHDMR			
Lumens	800 Series		
Input Voltage	120V		
Input Current	74 (mA)		
Input Power	8.5 (W)		
Efficiency	90.6 (LPW)		
Inrush (A)	1.48 A @ 65 μS		
THD:	≤ 20%		
PF:	≥ 0.90		
T Ambient	-30° - +40°C		
Sound Rating	≤ 22 dba		

## **Photometric Data**



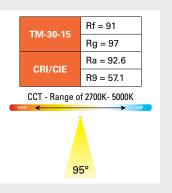
## LT6089FS231EWHDMR - 2700K

Spacing criterion: (0-180) 1.19 (90-270) 1.19

(Diagonal) 1.27


Beam Angle: 95° Lumens: 766 Input Watts: 8.18 W Efficacy: 93.6 LPW UGR: 19 Test Report: LT6089FS231EWHDMR.ies

Zonal Lumen	Lumens	% Lumens
0-30	269	35.1
0-40	429	56
0-60	691	90.3
0-90	766	100



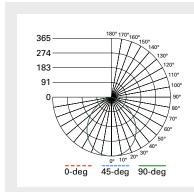
LT6-DM 2700K / 3000K/ 3500K					
сст	Watts	lumens	LPW	CRI	
2700K	8.6	730	84.9	92	
3000K	8.3	805	97.0	93	
3500K	8.6	820	95.3	92	

## LT6089FS231EWHDMR - 3000K



**HALO LT6 Direct Mount** 

# **Photometric Data**



### LT6089FS351EWHDMR - 3000K

Spacing criterion: (0-180) 1.19

(90-270) 1.19

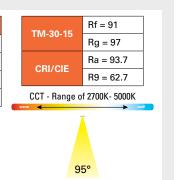
(Diagonal) 1.27

Beam Angle: 95° Lumens: 787 Input Watts: 8.15 W Efficacy: 96.6 LPW

UGR: 19 Test Report:

LT6089FS351EWHDMR.ies

Zonal Lumen	Lumens	% Lumens
0-30	276	35.1
0-40	441	56
0-60	710	90.3
0-90	787	100



LT6-DM 3000K / 4000K/ 5000K					
сст	Watts	lumens	LPW	CRI	
3000K	8.5	770	90.6	93	
4000K	8.2	810	98.8	94	
5000K	8.5	785	92.4	93	

## LT6089FS351EWHDMR - 3000K

