Project	Catalog #	Туре	
Prepared by	Notes	Date	



# HALO

## HLBSL6

6-Inch LED Lens Downlight with Remote Driver / Junction Box

ա

### **Typical Applications**

**Product Certification** 

IECC

High Com

**Product Features** 

airæ

Effici

Showerlight

Refer to ENERGY STAR® Certified Products List. Can be used to comply with CaliforniaTitle 24 High Efficacy requirements. Certified to California Appliance Efficiency Database under JA8.

24

Residential

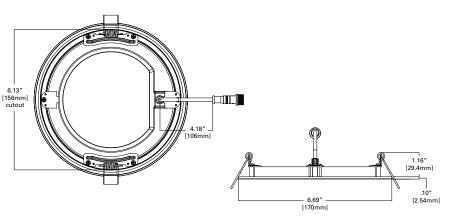
## 🖌 Interactive Menu

- Order Information page 2
- Product Specifications page 2
- Photometric Data page 3
- Energy & Performance Data page 3
- Product Warranty
- Dimming Guide

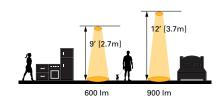
## **Top Product Features**

- Direct mount does not require recessed housing or junction box
- Delivers up to 1,049 lumens
- Achieves L70 at 35,000 hours in IC and non-IC applications
- 2700, 3000, 3500, 4000 and 5000, 6000K field selectable CCT

## **Dimensional and Mounting Details**



Scale







**HLBSL6** 

### **Order Information**

Icon Key: 🛆 Configurable Product

#### SAMPLE ORDER NUMBER: HLBSL6099FS351EMWR

Models	Lumens	CRI / CCT	Driver	Finish	Packaging
Models	Lumens	CRI / CCT	Driver	Finish	Packaging
HLBSL6 = 6-Inch LED smooth lens downlight with plastic housing and remote driver / junction box	<b>09</b> = 900 lumens (nominal)	9FS23 = 90 CRI minimum, field selectable 2700K, 3000K, 3500K CCT 9FS35 = 90 CRI minimum, field selectable 3000K, 4000K, 5000K CCT 9FS46 = 90 CRI minimum, field selectable 4000K, 5000K, 6000K CCT	1E = 120V 60Hz, LE & TE phase cut 10% dimming	MW = matte white flange	R = recyclable 4-color unit carton suitable for point of purchase merchandising display
Notes	Notes	Notes	Notes	Notes	Notes

#### Accessories

#### Accessories

HL6RSMF = 6" new construction mounting frame HLB6ROTMW = 6" round oversized trim ring, 8.875" OD, matte white

Extension Cable | seleCCTable Driver/Jbox HLB06FSEC = 6 ft. extension cable HLB12FSEC = 12 ft. extension cable HLB20FSEC = 20 ft. extension cable

Notes

### **Product Specifications**

#### Housing

• Plastic mounting frame with integral flange provides passive thermal cooling achieving L70 at 35,000 hours in IC and non-IC applications

#### **Optics**

 Precision acrylic light guide organizes source flux into wide distribution with 1.28 spacing criteria, useful for general area illumination

#### **LED Array**

- Plurality of mid power LED's provides a uniform source with high efficiency and long life
- Available in 90 CRI minimum, R9 greater than 50 provides high color rendering
- Field Selectable color temperature (3 colors)
  - 2700K, 3000K, 3500K
  - 3000K, 4000K, 5000K
  - 4000K, 5000K, 6000K
- Color accuracy of 4 step at the ends, 7 step in the middle
- Meets ENERGY STAR® color angular uniformity requirements, deviation is less than 0.006 u' v'

#### **Remote Driver / Junction Box**

- Die formed metal driver / junction box with captive hinged junction box cover
- Listed for (6) #12 AWG 90° C splice conductors, 2-in, 2-out plus (2) ground
- (4) 1/2" conduit pry-outs
- Accepts 14-2, 14-3, 12-2, 12-3 U.S. and 14-2, 14-3, 12-2 Canadian NM cable
- (3) wire nuts for quick and reliable mains voltage connections
- Integral mounting facilitates direct mounting to building structure or mounting frame

#### Driver

- 120V 60 Hz constant current driver provides noise free operation
- Continuous, flicker-free dimming from 100% to 10% with select leading or trailing edge 120V phase cut dimmers

#### Installation

- Can be installed in 3/8" to 5/8" thick ceilings
- Round ceiling cutout
- Heat treated springs hold fixture fitting securely in the ceiling eliminating light leaks
- Housing is less than ½" thick and can span a 2" nominal framing member
- Can be removed from below the ceiling for service or replacement

#### Compliance

- cULus certified type IC suitable for direct contact with air permeable insulation
- Not recommended for use in direct contact with spray foam insulation, reference NEMA LSD57-2013
- Wet location listed and IP44 ingress protection
- Airtight per ASTM-E283-04
- Suitable for use in clothes closets when installed in accordance with the NEC 410.16 spacing requirements
- EMI/RFI emissions per FCC 47CFR Part 15 consumer limits
- Contains no mercury or lead and RoHS compliant
- Photometric testing in accordance with IES
  LM-79-08
- Lumen maintenance projections in accordance with IES LM-80-08 and TM-21-11
- Can be used for State of California Title 24 high efficacy LED compliance under JA8, reference Modernized Appliance Efficiency Database System (MAEDBS) for 2019 JA8 High Efficacy Lighting
- ENERGY STAR® certified, reference "Certified Light Fixtures" database

#### Warranty

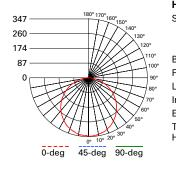
· Five year warranty standard.

## HALO

## **Photometric Data**

## HLBSL6

### 🖌 View IES files



#### HLBSL6099FS351EMWR

Spacing criterion: (0-180) 1.28 (90-270) 1.24 (Diagonal) 1.38 Beam Angle: 112.9° Field Angle: 161.5°

umens: 866	
nput Watts: 12.9 W	
Efficacy: 67.13 LPW	
Test Report: HLBSL6099FS351EMWR.ies	

Zonal Lumen	Lumens	% Lumens
0-30	233.8	27
0-40	383.6	44.3
0-60	682.4	78.8
0-90	866.0	100



#### COLOR METRIC SUMMARY

#### HLBSL6099FS231EMW

2700K		3000K		3500K	
TM-30-15	Rf = 91.0	TM-30-15	Rf = 91.0	TM-30-15	Rf = 91.0
1101-30-15	Rg = 98.0		Rg = 99.0		Rg = 99.0
CRI/CIE	Ra = 93.1		Ra = 94.2		Ra = 93.6
CRI/CIE	R9 = 60.1	CRI/CIE	R9 = 68.7	CRI/CIE	R9 = 69.3

#### HLBSL6099FS351EMW

3000K		4000K		5000K	
TM-30-15	Rf = 92.0	TM-30-15	Rf = 90.0	TM-30-15	Rf = 90.0
1101-30-15	Rg = 99.0		Rg = 98.0		Rg = 97.0
CRI/CIE	Ra = 94.4		Ra = 95.6	CRI/CIE	Ra = 94.4
CRI/CIE	R9 = 72.4	CRI/CIE	R9 = 86.1		R9 = 80.6

#### HLBSL6099FS461EMW

4000K		5000K		6000K	
TM-30-15	Rf = 91.0	TM-30-15	Rf = 91.0	TM-30-15	Rf = 91.0
1101-30-15	Rg = 98.0		Rg = 99.0	1101-30-15	Rg = 99.0
CRI/CIE	Ra = 94.0		Ra = 94.9	CRI/CIE	Ra = 95.1
CRI/CIE	R9 = 78.1	CRI/CIE	R9 = 84.9		R9 = 84.4

## **Energy and Performance Data**

		Lumens	Power (W)	LPW
	2700K	940	12.6	74.6
HLBSL6099FS231EMW	3000K	1018	12.5	81.4
	3500K	1005	12.5	80.4
HLBSL6099FS351EMW	3000K	866	12.9	67.1
	4000K	954	12.7	75.1
	5000K	957	12.9	74.2
HLBSL6099FS461EMW	4000K	991	12.5	79.3
	5000K	1049	12.3	85.3
	6000K	1015	12.5	81.2

Note: Refer to IES files for more product data.



## HALO

## HLBSL6

PRODUCT SPECIFICATION	IS
Lumens	954
Watts	12.7
Lumens Per Watt (Efficacy)	75.1
Color Accuracy (CRI)	93
Light Color (CCT) Correlated Color Temperature (CCT)	3000K
warm white soft white bright	white
warm white soft white bright 2700K 3000K 4500K	6500K

HLBSL6099FS231EMW

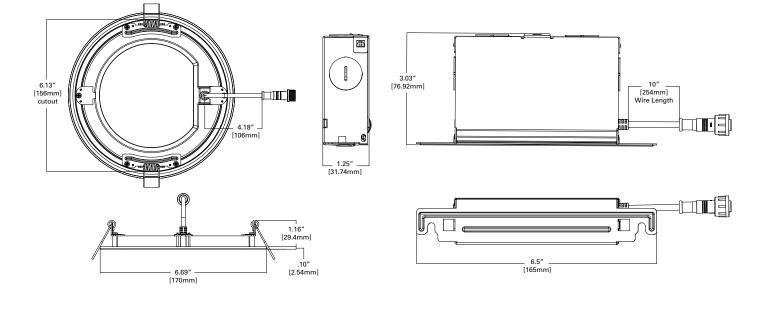
PRODUCT SPECIFICATIO	NS
Lumens	940
Watts	12.6
Lumens Per Watt (Efficacy)	74.6
Color Accuracy (CRI)	93
Light Color (CCT) Correlated Color Temperature (CCT)	3000K
↓ I	
warm white soft white brigh	t white

HLBSL6099FS351EMW

HLBSL6099FS461EMW

PRODUCT SPECIFICATIOI	NS
Lumens	991
Watts	12.5
Lumens Per Watt (Efficacy)	79.3
Color Accuracy (CRI)	93
Light Color (CCT) Correlated Color Temperature (CCT)	4000K
↓ ↓	
warm white soft white brigh 2700K 3000K 4500K	t white 6500K

## **Dimensional Details**





Cooper Lighting Solutions 1121 Highway 74 South Peachtree City, GA 30269 P: 770-486-4800 www.eaton.com/lighting

© 2019 Cooper Lighting Solutions All Rights Reserved. Specifications and dimensions subject to change without notice.

PS518054EN page 4 January 8, 2020 11:06 AM