Project	Catalog #	Туре	
Prepared by	Notes	Date	



HALO HOME

RL4 | Lumen Select

4-inch All-purpose LED retrofit module with Bluetooth® Mesh connectivity

Typical Applications

Residential

Interactive Menu

- Order Information page 2
- Product Specifications page 3
- Photometric Data page 4
- Energy & Performance Data page 4
- Product Warranty

Product Certification













Product Features







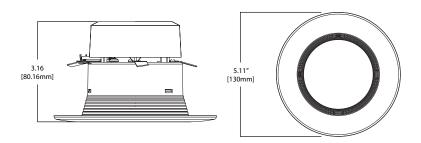




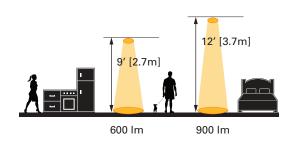
Top Product Features

- Selectable lumens: set max lumen output to 600 or 900 lumens
- Adjustable white tuning: 2700K 5000K, 90 CRI
- Connect to the HALO Home Bluetooth Mesh network, no hub required
- Suitable for new construction, remodel and retrofit
- Listed for use with HALO 4" housings. Classified for use with other 4" housings

Dimensional and Mounting Details



Scale



HALO HOME"

RL4 Lumen Select

Order Information

SAMPLE ORDER NUMBER: RL4099BLE40AWH

Icon Key: △ Configurable Product

Models Lumens CRI/CCT Protocol Finish

Standard Driver 120-277VAC, 0-10V analog dimming

Models	Lumens	CRI/CCT	Protocol	Finish
RL4 = 4" all- purpose retrofit LED module	09 = 900 lumens (nominal)	9 = 90 CRI minimum, white tuning, select CCT 2700K - 5000K, in the mobile app	BLE40A = Bluetooth Mesh wireless control, 4.0	WH = Matte white baffle
Notes	Notes	Notes	Notes	Notes

Accessories

	Accessories
Designer	Trims_
RL4TRMV	VHB = 4" White Paintable Trim Ring, Baffle
RL4TRMS	SNB = 4" Satin Nickel Trim Ring, Baffle
RL4TRM1	BZB = 4" Tuscan Bronze Trim Ring, Baffle
RL4TRM\	WH = 4" White Paintable Trim Ring
RL4TRMS	SN = 4" Satin Nickel Trim Ring
RL4TRM1	'BZ = 4" Tuscan Bronze Trim Ring
	Notes

HALO HOME RL4 Lumen Select

Product Specifications

Wireless System

- For use with the HALO Home mobile app
- Bluetooth low energy (BLE) mesh allows on/off, white tuning and lumen output to be controlled wirelessly with companion wall switches, smart phones and tablets using HALO Home mobile application
- Setup groups, scenes and schedules to automate lighting with the HALO Home mobile app

Wireless Pairing

 See HALO Home Quick Start Guide for wireless setup, guidance and troubleshooting: halohomesupport.eaton.com/downlight

Bluetooth Mesh

- HALO Home products work better together.
 Smartphone(s) will need to be within range of HALO Home device to control
- Expand and strengthen the Bluetooth network range by adding HALO Home devices. Learn more at halohomesupport.eaton.com/mesh

Module - Trim

- Module construction includes LED array, heat sink, reflector, lens, baffle and trim ring
- · Regressed baffle
- Heat sink designed to conduct heat away from the LED array, keeping the junction temperatures below specified maximums, even when installed in insulated ceiling environments

LED Array

- Use the HALO Home app to set maximum light output - choose between 600 or 900 lumens
- Mid power LED array provides a uniform source with high efficiency and no pixilation
- 90 CRI minimum, R9 greater than 50
- Color accuracy within 3 SDCM at the CCT endpoints and 4 SDCM in between endpoints, provide color accuracy and uniformity
- ColorTemperature (CCT) has an adjustable range from 2700K to 5000K within the mobile app (factory default 3000K)
- 50,000 hour life

Optical Assembly

- · Regressed lens
- · Impact-resistant polycarbonate
- · Convex form and lamp-like appearance
- · Diffuse for even illumination

Driver

- Integral 120V 60 Hz constant current driver provides noise free operation
- Inline electrical quick connect and E26 adapter (included) provides mains connections
- Consult instruction sheets and Quick Start Guide for more information

Dimming

- Continuous, flicker-free dimming from 100% to 5%
- Only dimmable with HALO Home devices or app

Retention

- Push-N-Twist universal installation clips
- Clips are pre-installed and designed to fit 4" compatible recessed housings

Designer Skins (sold separately)

- RL4 skins are accessory rings that attach to the RL4 for a permanent finish. Refer to the RL4 accessories specification sheet for details
 - · White (Paintable)
 - Satin Nickel
 - Tuscan Bronze

Gaskets

 Closed cell gaskets achieve restrictive airflow requirements without additional caulking

Compliance

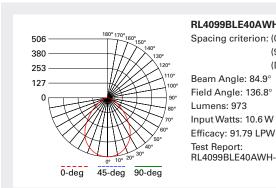
- UL Certified for use with Halo housings and other's housings
- · Wet and Damp location listed
- Airtight certified per ASTM-E283
- Suitable for use in clothes closets when installed in accordance with the NEC 410.16 spacing requirements
- EMI/RFI emissions per FCC 47CFR Part 15 consumer limits
- Contains no mercury or lead and RoHS compliant
- Photometric testing in accordance with IES I M-79-08
- Lumen maintenance projections in accordance with IES LM-80-08 and TM-21-11
- Can be used for State of California Title 24 high efficacy luminaire compliance. Complies with Title 24 JA8-2016-F
- Can be used International Energy Conservation Code (IECC) high efficiency luminaire compliance
- ENERGY STAR® listed, reference database for current listings
- FCC ID: 2AKCY-RL4HLBLE
- IC Code: 4706A-RL4HLBLE

Warranty

 Five-year limited warranty, consult website for details. www.eaton.com/lighting/legal

Photometric Data





RL4099BLE40AWH-3000K

Spacing criterion: (0-180) 1.16

(90-270) 1.16

(Diagonal) 1.2 Beam Angle: 84.9°

Field Angle: 136.8° Lumens: 973 Input Watts: 10.6 W

Test Report:

RL4099BLE40AWH-3000K.ies


Zonal Lumen	Lumens	% Lumens
0-30	376.6	38.7
0-40	585.7	60.2
0-60	864.0	88.8
0-90	973.0	100

Note: Refer to IES files for more product data.

Energy and Performance Data

Color Metrics - TM-30-15 & CRI/CIE (3000K)

TM-30-15	Rf = 91		
1 101-30-15	Rg = 100		
CRI/CIE	Ra = 92		
CNI/CIE	R9 = 69		

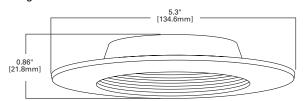


Color Temperature Multipliers

		LUMENS	POWER (W)	LPW
	2700K	956	10.6	90.2
Арр	3000K	973	10.9	89.3
Adjustable	3500K	984	10.9	90.3
ССТ	4000K	992	10.9	91.0
	5000K	998	10.9	91.6

Dimensional Details

Designer Trim - Baffle





RL4TRMWHB White (Paintable)

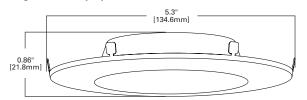


RL4TRMTBZB Tuscan Bronze



RL4TRMSNB Satin Nickel

Designer Trim - Splay





RL4TRMWH White (Paintable)



RL4TRMTBZ Tuscan Bronze



RL4TRMSN Satin Nickel