Project	Catalog #	Туре	
Prepared by	Notes	Date	



# **HALO**

# **LT4 Direct Mount**

4" LED Direct Mount Module 600 Lumen Series

**Typical Applications** 

Residential

# Interactive Menu

- Order Information page 2
- Product Specifications page 2
- Energy Data page 3
- Photometric Data page 3
- Product Warranty

## **Product Certification**











Refer to ENERGY STAR® Certified Products List.
Can be used to comply with California Title 24 High Efficacy requirements
Certified to California Appliance Efficiency Database under JA8.

### **Product Features**







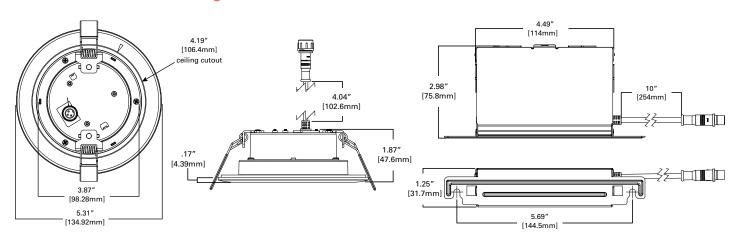




# **Top Product Features**

- Selectable CCT: 2700K, 3000K, 3500K or 3000K, 4000K, 5000K
- Smooth splay
- · Direct mount does not require recessed housing or junction box
- Dimmable down to 10%
- · Perfect for new construction or remodel work

# **Dimensional and Mounting Details**





HALO LT4 Direct Mount

### Order Information

#### SAMPLE ORDER NUMBER: LT4069FS351EWHDMR

Module	Lumens	CRI/CCT	Driver	Finish	Mounting	Packaging
Module	Lumens	CRI/CCT	Driver	Finish	Mounting	Packaging
LT4 = 4-inch LED direct mount module	<b>06</b> = 600 lumens (nominal)	9FS23 = 90 CRI min, 2700K, 3000K, 3500K selectable CCT 9FS35 = 90 CRI min, 3000K, 4000K, 5000K selectable CCT	1E = 120V 60Hz, LE & TE phase cut 10% dimming	<b>WH</b> = Matte White flange	DM = Direct Mount	R = Recyclable 4-color unit carton

#### Accessories

Accessories

HL4RSMF = 4" round and square mounting frame

Extension Cable | seleCCTable Driver/Jbox HLB06FSEC = 6 ft. extension cable HLB12FSEC = 12 ft. extension cable HLB20FSEC = 20 ft. extension cable

## **Specification Features**

#### Module

- LED module consists of LED array, optical assembly, driver and self-flanged trim
- · Smooth splay style trim
- Achieving L70 at 35,000 hours in IC and non-IC applications
- Injection molded plastic construction is impact resistant and non-corrosive
- Non-conductive construction meets most local code 'dead front' requirements

#### Gaskets

 Closed cell gasket achieves restrictive airflow requirements without additional caulking

#### **LED Array**

- A plurality of low power LEDs provide a uniform source with high efficiency and long life
- Available in 90 CRI minimum, R9 greater than 50 and color accuracy within 4 SDCM provide color accuracy and uniformity
- Available in 3-color selectable CCT: choose 2700K, 3000K, 3500K or 3000K, 4000K, 5000K

#### **Optical Assembly**

- Optical assembly provides wide distribution useful for general and task lighting
- Diffuse injection molded lens with contoured profile provides uniformity and a familiar lamp like appearance
- Meets ENERGY STAR® color angular uniformity requirements

#### Junction Box

- Die formed metal driver / junction box with captive hinged junction box cover
- Listed for (6) #12 AWG 90° C splice conductors, 2-in, 2-out plus (2) ground
- (4) ½" conduit pry-outs
- Accepts 14-2, 14-3, 12-2, 12-3 U.S. and 14-2, 14-3, 12-2 Canadian NM cable
- (3) wire nuts for quick and reliable mains voltage connections
- Integral mounting facilitates direct mounting to building structure or mounting frame

#### Driver

- Integral 120V 60 Hz constant current driver provides high efficiency operation
- Continuous, flicker-free dimming from 100% to 10% with select leading or trailing edge 120V phase cut dimmers – consult dimming guide for more information
- Consult dimmer manufacturer for compatibility and conditions of use

#### Installation

- Can be installed in 3/8" to 1-1/4" thick ceilings
- Round ceiling cutout
- Heat treated springs hold fixture fitting securely in the ceiling eliminating light leaks
- Can be removed from below the ceiling for service or replacement

#### Compliance

- UL Certified for US and Canada type IC suitable for direct contact with air permeable insulation
- Not recommended for use in direct contact with spray foam insulation, reference NEMA LSD57-2013
- Wet location listed and IP55 ingress protection rated
- · Air-tite per ASTM-E283
- Suitable for use in clothes closets when installed in accordance with the NEC 410.16 spacing requirements
- EMI/RFI emissions per FCC 47CFR Part 15 consumer limits
- · Contains no mercury or lead and RoHS compliant
- Photometric testing in accordance with IES LM79-08
- Lumen maintenance projections in accordance with IES LM-80-08 and TM-21-11
- Can be used for State of California Title 24 high efficacy LED compliance under JA8, reference Modernized Appliance Efficiency Database System (MAEDBS) for 2019 JA8 High Efficacy Lighting
- ENERGY STAR® certified, reference "Certified Light Fixtures" database

### Warrantv

 Five year limited warranty, consult website for details. www.cooperlighting.com/legal



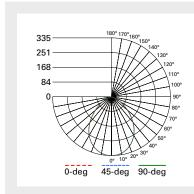
HALO LT4 Direct Mount

# **Energy Data**

LT4069FS	231EWHDMR
Lumens	600 Series
Input Voltage	120V
Input Current	72 (mA)
Input Power	7.5 (W)
Efficiency	93.3 (LPW)
Inrush (A)	1.74 A @ 56 μS
THD:	≤ 20%
PF:	≥ 0.90
T Ambient	-30° - +40°C
Sound Rating	≤ 22 dba

LT4069FS351EWHDMR		
Lumens	600 Series	
Input Voltage	120V	
Input Current	72 (mA)	
Input Power	7.8 (W)	
Efficiency	85.3 (LPW)	
Inrush (A)	1.74 A @ 56 μS	
THD:	≤ 20%	
PF:	≥ 0.90	
T Ambient	-30° - +40°C	
Sound Rating	≤ 22 dba	

### **Photometric Data**



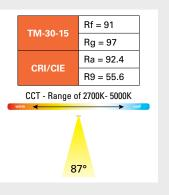
### LT4069FS231EWHDMR - 2700K

Spacing criterion: (0-180) 1.14

(90-270) 1.14 (Diagonal) 1.2


Beam Angle: 87° Lumens: 646 Input Watts: 7.49 W Efficacy: 86.2 LPW UGR: 18.9 Test Report: LT4069FS231EWHDMR.ies

Zonal Lumen	Lumens	% Lumens
0-30	248	38.4
0-40	388	60.1
0-60	588	91
0-90	646	100



LT4-DM 2700	T4-DM 2700K / 3000K/ 3500K					
сст	Watts	lumens	LPW	CRI		
2700K	7.9	620	78.5	92		
3000K	7.5	700	93.3	93		
3500K	7.9	690	87.3	91		

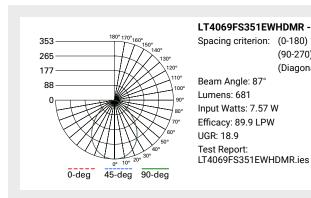
### LT4069FS231EWHDMR - 3000K



**HALO LT4 Direct Mount** 

Zonal Lumen

# **Photometric Data**



#### LT4069FS351EWHDMR - 3000K

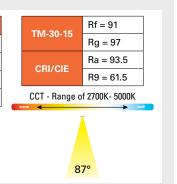
Spacing criterion: (0-180) 1.14

(90-270) 1.14

(Diagonal) 1.2

Beam Angle: 87° Lumens: 681 Input Watts: 7.57 W Efficacy: 89.9 LPW UGR: 18.9

0-30	262	38.4
0-40	409	60.1
0-60	620	91
0-90	681	100



LT4-DM 3000K / 4000K/ 5000K				
сст	Watts	lumens	LPW	CRI
3000K	7.8	665	85.3	93
4000K	7.4	715	96.6	94
5000K	7.8	685	87.8	93

### LT4069FS351EWHDMR - 3000K

