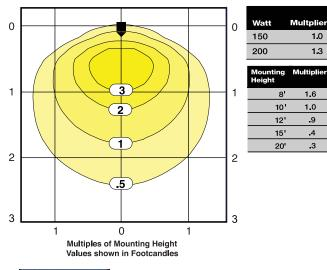
# QF150F & QF200F Technical Data

Quartz Halogen				
Watts	Туре	Base	Initial Lumens	Lamp Hours
150	Т3	Double Ended	2,800	2,000
200	Т3	Double Ended	3,600	2,000

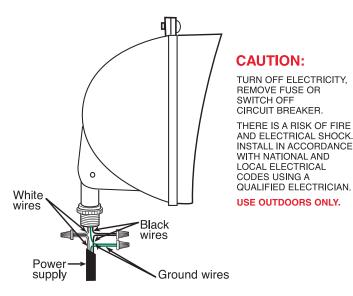
## **Easy Lighting Layouts**

150w Quartz @ 10' Mounting Height Aimed 30° below horizon



6

Go to www.lightinglayouts.com to create a lighting layout in minutes



#### **Specifications Housing** Die cast aluminum, ½" NPS

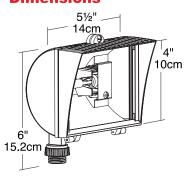
Die cast aluminum, ½" NPS threaded arm. Locking swivel fits all standard mounting boxes.

#### Reflector

Semi-specular anodized aluminum.

**UL Listing** Suitable for wet locations.

#### Dimensions



## Socket

Porcelain RSC base sockets with gold plated spring loaded contacts and strain relieved 250°C Teflon insulated wires.

#### Finish

Chip and fade resistant polyester powder coat finish.

#### Lens Gasket

High temperature silicone gasket stays in place during relamping.

#### Lens

Tempered, shock resistant glass.

#### Important

This product must be installed in accordance with the applicable installation code by a person familiar with the construction and operation of the product and the hazards involved.

## **Installation** FIXTURE INSTALLATION:

- 1. Make sure electricity is turned OFF.
- 2. Screw fixture into weatherproof cover.
- 3. Connect wires as shown in diagram.
- 4. Attach cover to junction box.
- 5. Install lamp (See directions)
- 6. Aim floodlight and tighten locknut & arm screw.

### LAMP INSTALLATION

- 1. Use Type "T3" 200W or 150W double ended lamp.
- 2. Disconnect power. Let lamp cool if it was in use.
- 3. Remove screw and swing door frame down.
- Important: DON'T TOUCH LAMP WITH BARE HANDS. Touching with bare hands will cause premature lamp failure. Use gloves or cloth to hold lamp. Insert lamp into spring loaded socket. Fit the lamp into other socket and release.
- 5. Swing door frame up. Replace screw. Reconnect power.



# Easy Answers

**Tech Help Line** Call our experts 888 RAB-1000 **Toll Free Fax** Send a fax to RAB 888 RAB-1232 *rabweb.com* Visit our website for product info e-mail Answered promptly sales@rabweb.com