Irac-Master®

Trac System ComponentsOne-Circuit System



Pendant Mounting Accessories



Catalog # T96WH T96BL T96SL Finish
White
Black
Silver

Description

 Joins pendant stems for use in higher ceiling applications



Pendant Stem Coupling



Catalog # T94WH T94BL T94SL Finish
White
Black
NEW Silver

NEW

Description

 Allows T90 or T91 pendant to hang straight down from sloped ceilings

• Can be used to feed electrical to trac at up to 60° angle



at up to 60 angle Pendant Slope Ceiling Adapter

Dimensions

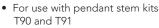


Catalog # T93WH T93BL T93SL

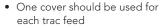
White Black **NEW** Silver

Finish

Description







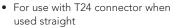


Feed Wireway Cover



Catalog # T92

Description



 Permits mounting pendant stem kits (T90, T91) at center of trac connector



Straight Structural Bridge



Catalog # T92L-WH T92L-BL

T92L-SL

White Black Silver

NEW

Finish

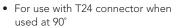
Finish

White

Black

Silver

Description



 Permits mounting pendant stem kits (T90, T91) at center of trac connector



Corner Structural Bridge

Dimensions



Catalog #

T39

Description

- 4' long black thermoplastic extrusion, covers wire carried in trac wireway
- Use one for 4' trac, two for 8' and three for 12' trac
- Can be field cut



Trac Wireway Cover

Miscellaneous Mounting Accessories



Catalog # T56WH T56BL T56SL

l NEW

Description

- Attaches solid 5/16" threaded rod to one or two-circuit trac
- Includes plastic cap, mounting bracket and hardware; rod not supplied



Solid Rod Pendant Mounting Kit



Catalog # T37F

T37D T37F-9-16 NEW T37TD-9-16 NEW

Description

- To attach trac to inverted tee ceiling
- Use two for 2' or 4' trac and three for 6', 8' or 12' trac
- T37F is compatible with 15/16" grid with flush tiles
- T37D is compatible with 15/16" grid with drop tiles
- T37F-9-16 is compatible with 9/16" grid with flush tiles
- T37D-9-16 is compatible with 9/16" grid with drop tiles





