Project	Catalog #	Туре	
Prepared by	Notes	Date	



HALO

HLB8

8" LED Lens Downlight with Remote Driver / Junction Box

Typical Applications

Residential, Mixed-Use

Interactive Menu

- Order Information page 2
- Product Specification page 2
- Photometric Data page 3
- Product Warranty

Product Certification





Product Features

air 🎎 🗀





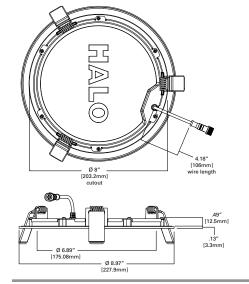


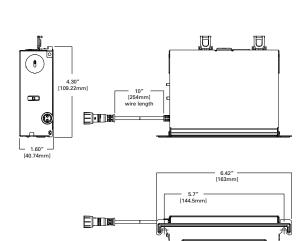
Refer to ENERGY STAR® Certified Products List.
Can be used to comply with California Title 24 High Efficacy requirements.
Certified to California Appliance Efficiency Database under JA8.

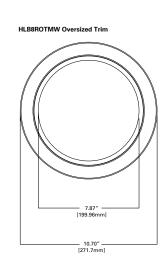
Top Product Features

- Direct mount (does not require recessed housing or junction box)
- Delivers up to 1600 lumens; Achieves L70 at 50,000 hours in IC and non-IC applications
- 2700K, 3000K, 3500K, 4000K and 5000K field selectable CCT
- 90 CRI (min), R9 50 and color accuracy within 4 SDCM
- · Wet location listed for showers and protected ceilings; Available in 120V

Dimensional and Mounting Details









HALO **HLB8 / 1600 Lumen**

Order Information

SAMPLE ORDER NUMBER: HLB8169FS1EMWR

Models	Lumens	CRI / CCT	Driver	Finish	Packaging
Models	Lumens	CRI / CCT	Driver	Finish	Packaging
HLB8 = 8-Inch LED lens downlight with remote driver / junction box		9FS = 90 CRI minimum, field selectable 2700K, 3000K, 3500K, 4000K or 5000K CCT	1E = 120V 60Hz, LE & TE phase cut 5% dimming	MW = matte white flange	R = recyclable 4-color unit carton suitable for point of purchase merchandising display
Notes	Notes	Notes	Notes	Notes	Notes

Accessories

HL8RSMF = 8" round or square mounting frame HLB8ROTMW = 8" oversized trim

Extension Cable | seleCCTable Driver/Jbox HLB06FSEC - 6 ft. extension cable HLB12FSEC - 12 ft. extension cable HLB20FSEC - 20 ft. extension cable

Product Specifications

Housing

- Die cast aluminum mounting frame with integral flange provides passive thermal cooling achieving L70 at 50,000 hours in IC and non-IC applications
- Optional overlays with designer finishes provide design options, matte white is field paintable to match any décor
- High impact diffuse lens provides shielding to the light guide minimizing pixilation

Gasket

Closed cell gasket achieves restrictive airflow and wet location listing without additional gaskets or caulking

Optics

 Precision acrylic light guide organizes source flux into wide distribution with 1.4 spacing criteria, useful for general area illumination

LED Array

- · Plurality of mid power LED's provides a uniform source with high efficiency and long life
- Available in 90 CRI minimum, R9 greater than 50 and color accuracy within 4 SDCM providing color uniformity
- · Field selectable color temperature, select 2700K, 3000K, 3500K, 4000K or 5000K CCT
- 1600 lumens nominal
- Meets ENERGY STAR® color angular uniformity requirements, deviation is less than 0.006 u' v'

Remote Driver/Junction Box

- Steel driver/junction box with captive hinged junction box cover
- Listed for (6) #12 AWG 90° C splice conductors
- (2) 1/2" conduit pry-outs
- (2) Slide-N-Side™ non-metallic (NM) wire traps allows wiring outside the
- Accepts 14-2, 14-3, 12-2, 12-3 U.S. and 14-2, 14-3, 12-2 Canadian NM cable
- (3) 4-port push wire nuts with clear caps for quick and reliable mains voltage connections
- Integral keyhole mounting slots facilitate direct mounting to building structure or new construction mounting frame

- · 120V 60 Hz constant current driver provides noise free operation
- Continuous, flicker-free dimming from 100% to 5% with select phase cut dimmers
- Plenum rated inline electrical quick connect provides low voltage connection to fixture fitting
- Optional extension cables allow remote mounting

Installation

- · Can be installed in 1/2" to 1-1/4" thick ceilings
- Cutout utilizes standard round hole saw sizes, cutout template provided
- Heat treated springs hold fixture fitting securely in the ceiling eliminating light leaks
- Light source is less than 1/2" thick and can span a 2" nominal framing member
- Can be removed from below the ceiling for service or replacement

Optical Mounting Frame

- Pre-galvanized steel mounting frame locates fixture fittings during electrical rough in and provides cutout guidance for drywall contractor
- Provides tool-less attachment of remote driver / junction box

Compliance

- cULus certified type IC suitable for direct contact with air permeable insulation
- Not recommended for use in direct contact with spray foam insulation, reference NEMA LSD57-2013
- Wet location listed and IP65 ingress protection
- Airtight per ASTM-E283-04
- Suitable for use in clothes closets when installed in accordance with the NEC 410.16 spacing requirements
- EMI/RFI emissions per FCC 47CFR Part 15 consumer limits
- Contains no mercury or lead and RoHS compliant
- Photometric testing in accordance with IES LM-79-08
- Lumen maintenance projections in accordance with IES LM-80-08 and TM-21-11
- Can be used for State of California Title 24 high efficacy LED compliance under JA8, reference Modernized Appliance Efficiency Database System (MAEDBS) for 2019 JA8 High Efficacy Lighting
- ENERGY STAR® certified, reference "Certified Light Fixtures" database

Warranty

· Five-year limited warranty, consult website for details. www.cooperlighting.com



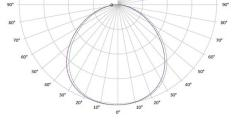
HALO HLB8 / 1600 Lumen

Energy Data

Lumens	1600		
Input Voltage	120V		
Input Current	170 (mA)		
Input Power	20.9 (W)		
Efficiency	84.3 (LPW)		
Inrush (A)	1.2 A @ 72 μS		
THD	≤ 20%		
PF	≥ 0.90		
T Ambient	-30° - +40°C		
Sound Rating	≤ 22 dba		

Photometric Data

HLB8169FS1EMW-3000K					
Luminair	1761				
Input	20.9				
LER (84.3				
	0-180	1.26			
Spacing Criteria	90-270	1.26			
S	Diagonal	1.38			
Beam angl	112				
Field angle	163				
Zonal lumen	Lumens	% Lumens			
0-30	474	26.8			
0-40 778		43.9			
0-60	0-60 1380				
0-90	1768	99.9			



^{*} Tested in accordance with IES LM63. Field results may vary.

Color Metric Summary - 3000K



Product Specifications

