

LED Outdoor Remote

FEATURES

- Single or Double lamp-head remote with base
- LED life-cycle of more than 10 years
- Quick installation
- Fully adjustable lamp-heads
- Fully gasketed for application in wet environment
- White or Black Color

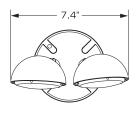


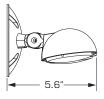
ORDERING INFORMATION

CATALOG NUMBER	DESCRIPTION
CORS	LED Outdoor Remote, Single, White Mounting Base, 3 VDC, 1 Watt
CORD	LED Outdoor Remote, Double, White Mounting Base, 3 VDC, 1 Watt
CORSB	LED Outdoor Remote, Single, Black Mounting Base, 3 VDC, 1 Watt
CORDB	LED Outdoor Remote, Double, Black Mounting Base, 3 VDC, 1 Watt
Note: Powered by Compass Exit, Combo or Emergency Light with Remote Capacity	

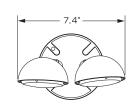
CORS

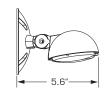












Single Remote Carton Weight: 1 lbs. **Master Carton Quantity:** 20 each

Double Remote Carton Weight: 1.2 lbs. **Master Carton Quantity:** 20 each

